





Federation of Sea Anglers

Cornish Federation of Sea Anglers



Annual Recorders Report Boat and Shore 2022

- Summary of fish recorded by CFSA Anglers in 2022.
- Records and specimen weights.
- Trophy winners and awards.



CFSA Fish Recorder

Simon Joms January 2023

<u>Contents</u>	
1.0 Weather summary for 2022.	2
1.1 Cornwall wind direction summary for 2022	2
1.2 Met Office summary for 2022	2
2.0 CFSA Shore Fish and award winners 2022	
2.1 Summary of 2022 shore caught fish returns	3
3.0 New CFSA shore records captured in 2022.	4
4.0 Summary of fish species recorded from the shore in 2022.	5
4.1 Number of each species recorded in 2022	5
4.2 Number of shore specimen fish recorded by each CFSA member club in 2022	5
5.0 The CFSA shore championship 2022.	6
6.0 Senior Shore Awards 2022.	7
7.0 Junior Shore award winners 2022.	9
8.0 Shore competition winners in 2022	11
9.0 CFSA Shore Fish of the Month results 2022	13
10.0 Best of each species recorded from the shore in 2022.	14
11.0 100% specimen shore caught fish caught from the shore in 2022	15
12.0 CFSA Boat Fishing returns 2022.	16
12.1 CFSA Boat fish returns summary for 2022.	16
13.0 New CFSA boat records captured in 2022.	17
14.0 Boat fish specimens recorded in 2022.	18
14.1 Number of boat specimens recorded for each species in 2022.	18
14.2 Number of boat specimens recorded for each CFSA member club	18
16.0 Best boat caught specimens of each species in 2022	20
17.0 Fish recorded over 100% of the specimen weight in 2022	20
18.0 CFSA Boat Annual awards 2022	21
19.0 Junior Boat Awards and Competition Winners	23
20.0 C.F.S.A Boat Fish of the Month Awards 2022.	24
21.0 Boat Competition Awards 2022.	25
22.0 Cornish Federation of Sea Anglers shore records 2022.	27
23.0 Cornish Federation of Sea Anglers - Ladies shore records list.	29
24.0 Cornish Federation of Sea Anglers Junior Shore (11-16) Records	30
25.0 Cornish Federation of Sea Anglers Junior Shore (Under 11) Records	31
26.0 Cornish Federation of Sea Anglers boat records 2022.	32
27.0 Ladies Boat Records List 2022	33
28.0 Junior 11-16 Boat records List 2022.	34

1.0 Weather summary for 2022

1.1 Cornwall wind direction summary for 2022

		Jan			Feb	,		Mar			Apr			May	,		Jur	,		Jul			Aug	3		Sep	,	5	Oct			Nov			Dec	
Day	Avg	Hi	Dir	Avg	Hi	Dir	Avg	Hi	Dir	Avg	Hi	Dir	Avg	Hi	Dir	Avg	Hi	Dir	Avg	Hi	Dir															
1	10.0	33.0	ssw	15.0	29.0	WNW	6.0	23.0	ENE	11.0	31.0	N	2.0	10.0	W	4.0	18.0	N	6.0	20.0	wsw	4.0	15.0	W	4.0	18.0	NE	9.0	32.0	W	12.0	35.0	wsw	4.0	13.0	ESE
2	11.0	29.0	wsw	7.0	22.0	WNW	7.0	22.0	SE	3.0	20.0	ENE	4.0	15.0	N	5.0	20.0	ESE	7.0	18.0	wsw	7.0	22.0	sw	3.0	12.0	NW	5.0	22.0	NNE	9.0	37.0	sw	5.0	13.0	ESE
3	8.0	25.0	wsw	6.0	20.0	wsw	10.0	23.0	NW	5.0	16.0	NNW	2.0	13.0	NNW	5.0	21.0	N	9.0	20.0	NW	6.0	15.0	W	6.0	24.0	SSE	4.0	16.0	SE	9.0	44.0	W	4.0	20.0	NE
4	15.0	45.0	NNW	15.0	40.0	WNW	10.0	25.0	NNW	9.0	23.0	WNW	4.0	13.0	WNW	8.0	29.0	ESE	8.0	20.0	WNW	9.0	23.0	NNW	8.0	33.0	SSE	8.0	24.0	ssw	11.0	39.0	NNW	5.0	20.0	Е
5	9.0	33.0	NNW	12.0	30.0	w	9.0	26.0	NNE	11.0	22.0	WNW	4.0	14.0	WNW	5.0	23.0	sw	6.0	15.0	NW	8.0	28.0	N	8.0	33.0	SSE	15.0	35.0	W	5.0	23.0	ssw	6.0	23.0	E
6	9.0	38.0	wsw	18.0	39.0	WNW	5.0	21.0	ENE	13.0	32.0	wsw	6.0	17.0	W	4.0	13.0	s	7.0	20.0	NW	6.0	22.0	NNE	7.0	24.0	SSE	7.0	26.0	wsw	8.0	31.0	sw	4.0	18.0	Е
7	18.0	46.0	WNW	7.0	26.0	w	9.0	32.0	ESE	17.0	33.0	WNW	4.0	12.0	NW	5.0	20.0	ssw	9.0	26.0	N	5.0	20.0	NNE	6.0	26.0	S	10.0	26.0	W	12.0	35.0	ssw	2.0	12.0	E
8	18.0	54.0	WNW	6.0	17.0	wsw	8.0	31.0	SE	7.0	31.0	NNW	7.0	24.0	SE	9.0	23.0	W	4.0	16.0	N	4.0	17.0	Z	9.0	26.0	W	4.0	21.0	NW	10.0	35.0	ssw	2.0	15.0	ESE
9	11.0	39.0	WNW	5.0	16.0	W	11.0	35.0	SE	5.0	20.0	NNW	8.0	22.0	s	7.0	23.0	sw	6.0	20.0	N	3.0	16.0	Z	10.0	24.0	WNW	5.0	23.0	SSE	9.0	35.0	wsw	3.0	13.0	ESE
10	5.0	15.0	W	10.0	28.0	NW	8.0	23.0	S	11.0	33.0	SE	7.0	20.0	wsw	6.0	22.0	wsw	5.0	20.0	E	3.0	15.0	NNW	4.0	14.0	NNW	9.0	35.0	N	9.0	25.0	ssw	5.0	25.0	SSE
11	3.0	12.0	NW	4.0	15.0	s	9.0	36.0	S	11.0	35.0	ESE	10.0	23.0	W	7.0	21.0	wsw	6.0	21.0	SE	3.0	18.0	N	7.0	22.0	SE	3.0	16.0	SE	7.0	24.0	s	3.0	22.0	E
12	3.0	10.0	ESE	9.0	25.0	ssw	10.0	40.0	SSE	4.0	17.0	S	8.0	20.0	w	10.0	21.0	WNW	3.0	12.0	ENE	3.0	12.0	ESE	5.0	15.0	ESE	4.0	17.0	ssw	8.0	22.0	SE	6.0	20.0	ESE
13	5.0	14.0	ESE	12.0	32.0	wsw	6.0	23.0	sw	2.0	10.0	W	7.0	20.0	W	7.0	18.0	NNW	6.0	24.0	N	3.0	12.0	SE	3.0	15.0	Е	2.0	8.0	S	9.0	26.0	SE	7.0	24.0	E
14	5.0	20.0	ESE	14.0	36.0	NW	3.0	15.0	ENE	5.0	17.0	SSE	3.0	16.0	N	4.0	18.0	N	9.0	25.0	N	2.0	12.0	WNW	7.0	26.0	N	3.0	13.0	sw	7.0	32.0	S	6.0	18.0	ENE
15	3.0	13.0	SSE	11.0	31.0	wsw	6.0	15.0	SE	3.0	12.0	SSE	6.0	29.0	ESE	4.0	16.0	N	4.0	14.0	N	3.0	14.0	WNW	10.0	25.0	N	8.0	33.0	wsw	5.0	28.0	wsw	4.0	18.0	ENE
16	7.0	24.0	NW	16.0	37.0	w	8.0	29.0	NNW	6.0	22.0	SE	6.0	24.0	ssw	4.0	18.0	ESE	5.0	23.0	ESE	6.0	23.0	NNE	9.0	26.0	N	7.0	31.0	S	8.0	26.0	WNW	4.0	12.0	SE
17	2.0	9.0	ESE	12.0	37.0	W	5.0	21.0	wsw	7.0	23.0	SSE	8.0	30.0	SSE	6.0	20.0	W	9.0	26.0	SE	9.0	29.0	Z	4.0	17.0	NNE	5.0	17.0	ssw	12.0	30.0	WNW	5.0	15.0	SE
18	3.0	16.0	SE	23.0	63.0	W	7.0	24.0	ESE	7.0	20.0	WNW	7.0	28.0	SSE	9.0	39.0	N	7.0	26.0	SE	7.0	20.0	W	4.0	18.0	NNE	11.0	37.0	ESE	12.0	33.0	NW	11.0	35.0	s
19	8.0	29.0	Z	13.0	33.0	w	13.0	37.0	ESE	7.0	23.0	NNW	4.0	17.0	W	10.0	31.0	NNE	6.0	23.0	sw	7.0	20.0	WNW	3.0	12.0	NE	10.0	36.0	ESE	3.0	21.0	s	10.0	41.0	ssw
20	7.0	23.0	NNE	21.0	59.0	W	11.0	25.0	ESE	6.0	24.0	Z	7.0	26.0	wsw	6.0	23.0	NNE	7.0	25.0	NNW	6.0	20.0	wsw	2.0	10.0	ENE	7.0	28.0	SE	12.0	33.0	WNW	4.0	20.0	sw
21	3.0	13.0	ESE	22.0	59.0	WNW	10.0	26.0	ESE	6.0	21.0	ESE	4.0	13.0	W	4.0	18.0	N	6.0	20.0	N	4.0	14.0	SSE	4.0	15.0	SSE	9.0	32.0	S	16.0	48.0	WNW	4.0	17.0	ssw
22	4.0	17.0	Z	13.0	32.0	w	11.0	31.0	ESE	5.0	28.0	ENE	5.0	14.0	wsw	3.0	16.0	NNW	6.0	16.0	NNW	5.0	17.0	sw	5.0	16.0	ssw	6.0	25.0	SE	18.0	46.0	WNW	7.0	24.0	wsw
23	4.0	17.0	ESE	7.0	21.0	sw	6.0	21.0	ESE	5.0	20.0	NE	9.0	24.0	WNW	3.0	12.0	NW	7.0	25.0	ssw	5.0	16.0	W	8.0	22.0	N	5.0	21.0	SE	14.0	35.0	wsw	10.0	29.0	wsw
24	3.0	18.0	ESE	19.0	52.0	WNW	2.0	12.0	NNE	1.0	12.0	NE	9.0	26.0	WNW	6.0	25.0	sw	9.0	29.0	sw	4.0	18.0	NNW	8.0	23.0	N	5.0	20.0	sw	10.0	31.0	sw	6.0	22.0	ssw
25	3.0	12.0	ESE	8.0	29.0	NW	5.0	20.0	ESE	5.0	20.0	SE	10.0	24.0	W	7.0	24.0	ssw	9.0	26.0	WNW	7.0	20.0	NNW	6.0	22.0	NW	7.0	29.0	SE	8.0	26.0	W	7.0	32.0	sw
26	3.0	12.0	S	10.0	36.0	SE	5.0	28.0	ESE	8.0	24.0	ESE	9.0	24.0	W	8.0	26.0	sw	6.0	17.0	NNW	6.0	18.0	NW	16.0	39.0	NW	10.0	30.0	ssw	8.0	28.0	s	10.0	35.0	WNW
27	7.0	22.0	W	6.0	23.0	SE	6.0	20.0	ESE	6.0	21.0	E	7.0	20.0	NNW	6.0	20.0	W	3.0	12.0	N	4.0	18.0	NNE	11.0	31.0	NNW	7.0	22.0	SSE	4.0	16.0	sw	9.0	31.0	sw
28	5.0	23.0	wsw	6.0	21.0	SSE	3.0	17.0	SE	3.0	15.0	NNE	5.0	21.0	N	7.0	26.0	S	4.0	14.0	NNE	5.0	21.0	ESE	11.0	31.0	NNW	8.0	31.0	S	12.0	36.0	WNW	12.0	35.0	sw
29	10.0	24.0	WNW	11	111	111	3.0	17.0	N	3.0	15.0	N	3.0	18.0	E	5.0	17.0	wsw	3.0	12.0	WNW	5.0	21.0	ESE	9.0	31.0	N	9.0	30.0	SSE	4.0	20.0	NNE	12.0	38.0	w
30	7.0	36.0	W	111	111	111	5.0	18.0	NNW	3.0	13.0	ESE	4.0	15.0	NNW	6.0	17.0	WNW	6.0	20.0	W	5.0	23.0	ENE	7.0	30.0	wsw	8.0	26.0	ssw	4.0	13.0	ESE	10.0	35.0	sw
31	16.0	39.0	NW	111	11	111	11.0	31.0	NNE	111	11	111	6.0	17.0	NW	111		111	7.0	20.0	W	5.0	18.0	Е	111	11	111	10.0	49.0	S	111	11	111	9.0	37.0	sw
Month Avg	7.3	54.0	s	11.7	63.0	wsw	7.4	40.0	SE	6.5	35.0	SSE	6.0	30.0	sw	6.0	39.0	SSE	6.3	29.0	SSE	5.1	29.0	SSE	6.8	39.0	SE	7.1	49.0	SSE	9.2	48.0	sw	6.3	41.0	SSE

1.2 Met Office summary for 2022

The following represents a provisional assessment of the weather experienced across the UK during 2022 and how it compares with the 1991 to 2020 average.

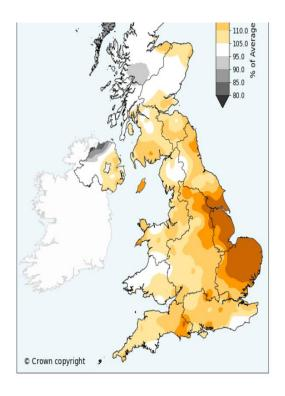
2022 was the warmest year on record for the UK in a series from 1884 for maximum and mean temperatures, and it was the second warmest for minimum temperature (behind only 2014). All individual months except December were warmer than average. It was also the warmest year on record for the Central England Temperature (CET) series from 1659. Rainfall was mostly below average for the year, with the months from January to August, and December, all being generally drier than average. The autumn months were wetter than average, although this was not enough to fully offset the deficit from the previous eight months. It was a sunnier than average year for most areas, especially eastern England, with only some northern and western fringes recording less sunshine than average.

Notable extreme events of 2022 included a sequence of particularly stormy weather during February, including storm Eunice on 18 February when two red warnings for wind were issued and during which a new England gust speed record was set with a gust of 122 mph recorded at Needles (Isle of Wight). Extreme heatwaves in the summer months included temperatures in excess of 40 °C being recorded in the UK for the first time. There was a prolonged cold spell during the first half of December, one of the most significant cold spells to affect the UK since December 2010.

The provisional UK mean temperature for 2022 was 10.0 °C, which is 0.9 °C above average, reaching 10 °C for the first time and exceeding the UK's previous warmest year (2014, 9.9 °C). All four seasons – winter, spring, summer and autumn – were in the top-ten warmest for the UK overall. An unprecedented heatwave set a new all-time high of 40.3 °C at Coningsby (Linconshire) on 19th July, and also a new highest daily minimum of 26.8 °C at Shirburn Model Farm (Oxfordshire) on the same date. There was also a longer but less intense heatwave in the second week of August. Temperatures exceeded 30 °C somewhere in the UK on 19 days, including eight days in a row from 8th to 15th August. The lowest temperature of the year was -17.3 °C at Braemar (Aberdeenshire) on 13th December, while, on 12th December, this station also recorded the lowest maximum of -9.3 °C, the UK's lowest daily maximum temperature since December 2010.

Rainfall was below normal through the first two-thirds of the year, though a wet autumn went some way towards offsetting this. July and August were particularly dry, with some stations in southern England recording very little rain during July. It was the driest January-August period since 1976 and drought conditions were declared across parts of England and Wales. The provisional UK rainfall total for 2022 was 1051 mm, which is 90% of the 1991-2020 average. Parts of East Anglia saw only around 70% of their annual average rainfall.

January and March were particularly sunny for most or all of the UK, and May was the dullest month of the year relative to average. The year was provisionally the UK's seventh sunniest in a series from 1919, helped by a rather sunny summer. The provisional annual UK sunshine total was 1530 hours, which is 109% of average. For several individual counties in eastern England this was the sunniest year on record.



2.0 CFSA Shore Fish and award winners 2022

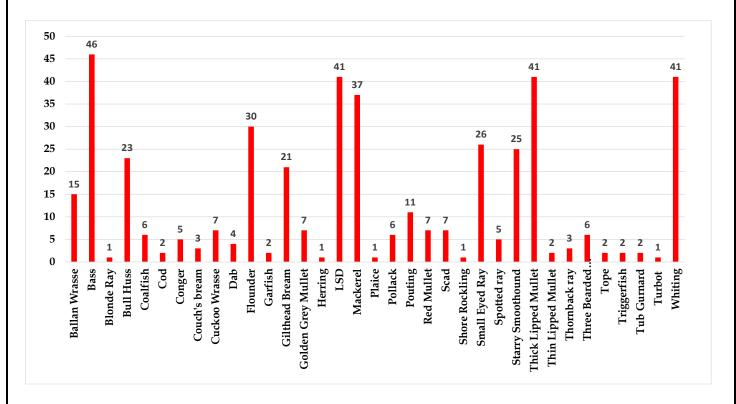
2.1 Summary of 2022 shore caught fish returns

Total number of shore specimens recorded	441
Number of shore specimens recorded by senior men (over 50% of specimen weight)	383
Number of specimens recorded by senior ladies (Over one day minimum size)	29
Number of shore specimens recorded by junior U16 (Over one day minimum size)	17
Number of shore specimens recorded by Junior U11 (Over one day minimum size)	8
Total number of shore specimens over CFSA 100 % specimen weight	47
Total number of species recorded from the shore	35
Total number of CFSA member clubs recording fish from the shore	9
Number of anglers recording shore specimens	100

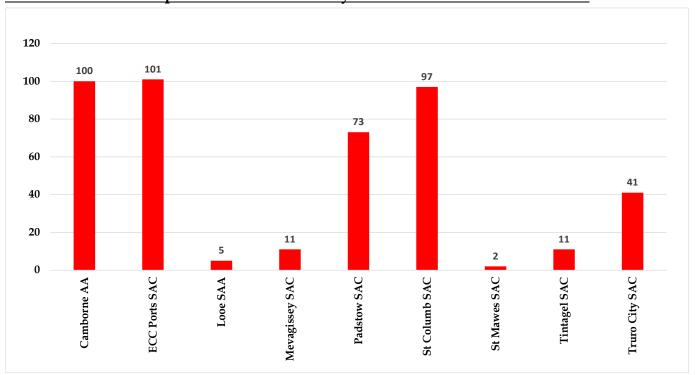
3.0 New CFSA shore records captured in 2022.							
There were no new Cornish shore records captured in 2022 by CFSA members.							
4							
'							

4.0 Summary of fish species recorded from the shore in 2022.

4.1 Number of each species recorded in 2022



4.2 Number of shore specimen fish recorded by each CFSA member club in 2022



5.0 The CFSA shore championship 2022

Men shore championship - Top 10 anglers 2022.

1	Sean Haley	ECC Ports SAC	7	825.63%
2	Chris Bird	ECC Ports SAC	7	793.08%
3	Joe Gould	Truro City SAC	7	790.46 %
4	Peter Hersey	ECC Ports SAC	7	746.67 %
5	Simon Toms	Truro City SAC	7	709.56%
6	Mark Reed	St Columb SAC	7	614.16%
7	Andy Bicknell	St Columb SAC	7	599.44%
8	Ed Schliffke	Padstow SAC	6	599.44%
9	Mark Bidgood	St Columb SAC	7	578.03%
10	Gareth Marshall	Camborne AA	6	570.38%

Ladies shore Championship 2022 - Top 5 anglers 2022.

1	Sue Rule	Camborne AA	7	556.78%
2	Jasmine Williams	Camborne AA	6	407.56%
3	Hannah Knight	ECC Ports SAC	2	111.43%
4	Becky Bate	Padstow SAC	2	110.67%
5	Jules Roseby	Personal Member	1	74. 98%

Junior 11-16 Shore Championship - Top 5 anglers 2022

1	William Knight	ECC Ports SAC	5	333.39%
2	Corran Harris	Camborne AA	2	103.01%
3	Leon Brewer	Tintagel SAC	1	96.04%
4	Dylan Shilling	Tintagel SAC	1	56.68%
5	Jacob Niles	ECC Ports SAC	1	46.42%

<u>Junior under 11 Shore Championship - Top 5 anglers in 2022</u>

1	Layton Juleff	Padstow SAC	4	235.16%
2	Logan Gould	ECC Ports SAC	2	117.24%
3	Freddie Williams	Camborne AA	1	60.71%
4	Brayden Williams	Camborne AA	1	48.11%
5	Layla Gould	ECC Ports SAC	1	40.17%

6.0 Senior Shore Awards 2022. Gentleman Shore Champion of Cornwall: Sean Haley ECC Ports SAC 7 Species 825.63 % (Wins W Marshall Trophy)	
Gentleman Shore Champion Runner up: Chris Bird ECC Ports SAC 7 Species 793.08 %	
(Wins Runner up Trophy)	
<u>Ladies Champion of Cornwall</u> Sue Rule Camborne AA 7 Species 556.78 %	
(Wins Towan Blytra Ladies Trophy)	
<u>Ladies Runner up:</u> Jasmine Williams Camborne AA 5 Species 407.56%	
(Wins Runner up Trophy)	
Champion of Champions (Shore) Sean Haley ECC Ports SAC 7 Species 825.63%	
(Wins Champion of Champions Trophy)	
<u>Leslie Hastelow Cup:</u> Chris Bird ECC Ports SAC 24 Specimens	
species over 50 % specimen weight (Most specimens up to 2 of each species)	
<u>C.F.S.A Mounts Bay AS Cup</u> : Sean Haley ECC Ports SAC 257.07 %	
(Best Shore Caught Specimen) Coalfish 4.8.0	
Secretaries Shield.Jules RosebyPersonal Member74.98%(Best Shore Caught Specimen from a Personal Member)Starry Smooth hound 7.7.15	
A & H Everett Shield: Sue Rule Camborne AA 9 Species	
(Most shore caught species by a lady over one day weight - different species)	
<u>Bill Ireland 25th Year Rose Bowl:</u> Simon Toms Truro City SAC 274.57 %	
(Best Shore Caught Ray, Bass & Flatfish) Bass 7.15.14 Small Eyed Ray 9.12.8 Flounder 2.11.0	
Roy Webber Memorial Rose Bowl (Best Shore Caught GG Mullet)Ron MorrisSt Columb SAC97.86%Golden Grey Mullet 2.5.3	
B W Willmot Heaviest Bass Cup:Ed SchliffkePadstow SAC124.17%(Best Shore Caught Bass)Bass9.14.15	
Paul Taylor Cup:Sean HaleyECC Ports SAC159.37%(Best Shore Caught Mackerel, Garfish & Pollack)Pollack 8.12.0 Mackerel 0.14.0	
Jack Toms Chairmans Shield (Best Shore Caught Mullet)Mark ReedSt Columb SAC130.28 %Thick Lipped Mullet 6.13.7	
British Conger Club Tankard Peter Hersey ECC Ports SAC 143.88% (Best Shore or Boat Caught Conger) Conger 37.6.8	
Western Seabaits Trophy (Best Shore Caught Conger)Peter HerseyECC Ports SAC Conger143.88% 37-6-8	

Simon Toms Truro City SAC C.F.S.A Recorders Trophy 6 Specimens 490.52% (Best Returns Jan/Feb/Mar (Max 3 specimens per month and max specimen of 150%) Garrison Shore Wrasse Trophy Alan Rule Camborne AA **116.27**% (Best Shore Caught Wrasse) Cuckoo Wrasse 1-4-15 **Heaviest Mullet Cup** Mark Reed St Columb SAC 130.28% (Heaviest Shore Mullet) Thick Lipped Mullet 6-13-7 Raymond Chinn Xmas Trophy **Peter Hersey ECC Ports SAC** 143.88 % (Best Specimen between Dec 18th - 31st) **Conger 37.6.8 ECC Ports SAC BBC Spotlight Trophy** 28 Different species (Most Different Species from a Club Boat & Shore) St Columb SAC **Bob Healeas Recorders Trophy** Andy Bicknell 135.62 % (Best Three Species of Flatfish Caught from the shore) Flounder 1.12.5 Plaice 1.13.2 Ralph Elcox Secretary 50th Anniversary Cup **Chris Bird ECC Ports SAC** 244.24% (Best Total % Shore Bullhuss, Conger, Rockling) Conger 23.11.0 Bull Huss 10.7.2 Three Bearded Rockling 1.12.4 Catch and Release Annual Trophy AJ Roseby Personal Member Club 1 species 108.73% Best 5 specimens self nominated for catch and release (not counting towards all other awards)

7.0 Junior Shore award winners 2022.	
<u>Junior Shore Champion 11-16 Years</u> William Knight ECC Ports SAC 5 Species 333.39 %	ı
(Wins 11-16 Junior Shore Trophy)	
Runner up 11-16 Years Corran Harris Camborne AA 2 Species 103.01%	
(Wins Runner up award)	
Shore Champion Under 11 Years Layton Juleff Padstow SAC 4 Species 235.16 %	
(Wins Under 11 Trophy)	
Runner up Under 11 Years Logan Gould ECC ports SAC 2 Species 117.24%	
(Wins Runner up Trophy)	
Cornwall Constabulary Cup William Knight ECC Ports SAC 112.56%	
(Best Shore Specimen by a Junior) Pouting 1.11.0	
Fran Gilbert Trophy Ashton Niles ECC Ports SAC 42.98 %	
(Best Shore Caught Bass by a Junior) Bass 3.7.0	
Ted & Jill Amor CupFreddie WilliamsCamborne AA60.71%	
(Best Shore Caught Garfish by a Junior) Garfish 1.1.0	
H G Everett Memorial Salver Dylan Shilling Tintagel SAC 56.68%	
(Best Shore Caught Mackerel by a Junior) Mackerel 0.15.4	
<u>Joan Biscoe Cup</u> Layla Gould ECC Ports SAC 40.17 %	
(Best Shore Caught Specimen by a Junior Female) Mackerel 0.11.4	
Matt Summers Junior Shore Cup No Winner	
(Best Shore Caught Pollack by a Junior)	
The Estuary Trophy No Winner	
(Best Shore Caught Flounder by a Junior)	
Bob Healeas Discretionary Shore Festival: Leon Brewer Tintagel SAC 96.04%	
(Discretionary awarded by the C.F.S.A Recorder) Scad 0.15.6	
Falmouth Shark cup Junior Shore William Knight ECC Ports SAC 76.93%	
(Discretionary awarded by the C.F.S.A Recorder) LSD 2.8.0	
Alma Everett Memorial Cup William Knight ECC Ports SAC 112.56%	
(Best junior shore or boat specimen) Pouting 1.11.0	

Ralph Elcox Secretary	50th Anniversary Cup	No winner		
(Best Shore Caught	Wrasse by a junior)			
Peter Bottono Memo	orial Trophy	No Winner		
(Best specimen caug	ght by a junior in the	River Fal		
Garrison Trophy:	Leon Brewer	Tintagel SAC	96	5.04%
(Best percentage of	shore caught Scad, M	lackerel and Garfish by a junior)	Scad	0.15.6
		10		

8.0 Shore competition winners in 2022

CFSA Easter Competition 2022

Not fished

Winner wins CFSA one day cup: No Winner

KJ Holman Memorial Cup

Not fished - No Winner.

C.F.S.A 4-a-Side Knockout League

Not Fished - No Winner

CFSA Fish of the Month Final 2022

Position	Angler	Club	Species	Weight	%
1	Martin Williams	Camborne AA	Mackerel	1.0.0	72.76%
2	No other fish weighed				

CFSA ladies and junior shore Festival - August 2022.

Ladies Winner and Runner up

Wins CFSA Ladies Shield

Position	Name	Club	Species Weight		%		
Winner	Sue Rule	Camborne AA	Cuckoo Wrasse	0	14	6	120.00%
Runner up	Jules Roseby	Personal Member	Starry Smoothound	7	7	15	99.97%

Junior Shore (11-16)

Winner wins the John Langdon Shield

Position	Name	Club	Species	Weight		%	
Winner	William Knight	ECC Ports	Pouting	1	11	0	168.60%
Runner up	Leon Brewer	Tintagel	Scad	0	15	6	118.16%
Most species	Dylan Shilling	Tintagel	Mackerel	0	15	4	72.12%

Junior Shore (U11)

Winner wins the CFSA competition cup

Position	Name	Club	Species	Weight		ht	%
Winner	Logan Gould	ECC Ports SAC	Mackerel	0	14	4	64.74%
Runner up	Layla Gould	ECC Ports SAC	Mackerel	0	11	4	51.11%
Most species	No other fish weighed						

C.F.S.A Christmas Shore Competition	
(Wins CFSA Xmas Competition)	
Not fished - No Winner	
12	2

9.0 CFSA Shore Fish of the Month results 2022.

Senior								
February		C II 1	ECC P . CAC	0 10 1		0	0	0=0/
March Mark Reed St Columb SAC Bass 9 14 15 124.17%							_	
April Ed Schlifke								
May								
June								
July				-				
August Simon Toms								
September Chris Bird ECC Ports SAC Couch's Bream 1 7 12 9.0,01%								
October Chris Bird ECC Ports SAC Red Mullet 1 10 8 132,50%			· · · · · · · · · · · · · · · · · · ·	-				
November Stuart Beardsley St Columb SAC Red Mullet 1 11 14 139.33% December Peter Hersey ECC Ports SAC Conger 37 6 8 143.88% Ladies								
December Peter Hersey ECC Ports SAC Conger 37 6 8 143.88% Ladies Ladie								
Indites		'						
January	December	Peter Hersey	ECC Ports SAC	Conger	37	6	8	143.88%
January								
February			E00 P + 6 + 6					60.400/
March No Fish Recorded April Jasmine Williams Camborne AA Bull Huss 10 2 4 72.44% May Sue Rule Camborne AA LSD 2 8 3 77.34% June Jasmine Williams Camborne AA Mackerel 0 14 12 52.64% July Jasmine Williams Camborne AA Couch's Bream 1 0 4 67.65% August Sue Rule Camborne AA Cuckoo Wrasse 0 14 6 80.00% September Sue Rule Camborne AA Triggerfish 3 5 12 111.98% October Sue Rule Camborne AA Mackerel 1 2 13 67.25% November No Fish Recorded William Knight ECC Ports SAC Whiting 1 7 0 63.93% Imaliary William Knight ECC Ports SAC Mackerel 0 14 5 39.70% February No Fish Recorded			ECC Ports SAC	LSD	2	4	2	69.48%
April								
May				D 11 77				
June Jasmine Williams Camborne AA Mackerel 0								
July								
August Sue Rule Camborne AA Cuckoo Wrasse 0		· · · · · · · · · · · · · · · · · · ·						
September Sue Rule Camborne AA Triggerfish 3 5 12 111.98%								
November No Fish Recorded								
November No Fish Recorded ECC Ports SAC whiting 1 7 0 63.93% Junior - U16	_							
December Claire gould ECC Ports SAC whiting 1 7 0 63.93%			Camborne AA	Mackerel	1	2	13	67.25%
Junior - U16								
January William Knight ECC Ports SAC Whiting 0	December	Claire gould	ECC Ports SAC	whiting	1	7	0	63.93%
January William Knight ECC Ports SAC Whiting 0								
February No Fish Recorded March William Knight ECC Ports SAC LSD 2 8 0 76.93%	Lunion III6							
March William Knight ECC Ports SAC LSD 2 8 0 76.93% April No Fish Recorded May Jacob Niles ECC Ports SAC Mackerel 0 13 0 46.42% June William Knight ECC Ports SAC Mackerel 0 11 6 40.61% July Corran Harris Camborne AA Golden Grey Mullet 1 6 9 59.33% August William Knight ECC Ports SAC Pouting 1 11 0 112.56% September Ashton Niles ECC Ports SAC Bass 3 7 0 42.98% October Layton Juleff Padstow SAC Scad 0 13 6 83.70% November No Fish Recorded December William knight ECC Ports SAC Whiting 1 6 14 63.58% U11 January No Fish Recorded September No Fish Recorded September No Fish Recorded			ECC Ports SAC	Whiting	0	14	5	39 70%
April No Fish Recorded May Jacob Niles ECC Ports SAC Mackerel 0 13 0 46.42% June William Knight ECC Ports SAC Mackerel 0 11 6 40.61% July Corran Harris Camborne AA Golden Grey Mullet 1 6 9 59.33% August William Knight ECC Ports SAC Pouting 1 11 0 112.56% September Ashton Niles ECC Ports SAC Bass 3 7 0 42.98% October Layton Juleff Padstow SAC Scad 0 13 6 83.70% November No Fish Recorded December William knight ECC Ports SAC Whiting 1 6 14 63.58% U11 January No Fish Recorded February No Fish Recorded Nor Fish Recorded No Fish Recorded No Fish Recorded No Fish Recorded Layton July No Fish Recorded Spiral No Fish Recorded No Fish Recorded No Fish Recorded Spiral No Fish Re	January	William Knight	ECC Ports SAC	Whiting	0	14	5	39.70%
May Jacob Niles ECC Ports SAC Mackerel 0 13 0 46.42% June William Knight ECC Ports SAC Mackerel 0 11 6 40.61% July Corran Harris Camborne AA Golden Grey Mullet 1 6 9 59.33% August William Knight ECC Ports SAC Pouting 1 11 0 112.56% September Ashton Niles ECC Ports SAC Bass 3 7 0 42.98% October Layton Juleff Padstow SAC Scad 0 13 6 83.70% Norember No Fish Recorded Whiting 1 6 14 63.58% UII January No Fish Recorded Whiting 1 6 14 63.58% Warch No Fish Recorded Whiting 1 6 14 63.58% June No Fish Recorded Whiting 1 6 14 63.58% </td <td>January February</td> <td>William Knight No Fish Recorded</td> <td></td> <td></td> <td></td> <td></td> <td></td> <td></td>	January February	William Knight No Fish Recorded						
June William Knight ECC Ports SAC Mackerel 0 11 6 40.61% July Corran Harris Camborne AA Golden Grey Mullet 1 6 9 59.33% August William Knight ECC Ports SAC Pouting 1 11 0 112.56% September Ashton Niles ECC Ports SAC Bass 3 7 0 42.98% October Layton Juleff Padstow SAC Scad 0 13 6 83.70% November No Fish Recorded December William knight ECC Ports SAC Whiting 1 6 14 63.58% U11 January No Fish Recorded Supply No	January February March	William Knight No Fish Recorded William Knight						
JulyCorran HarrisCamborne AAGolden Grey Mullet16959.33%AugustWilliam KnightECC Ports SACPouting1110112.56%SeptemberAshton NilesECC Ports SACBass37042.98%OctoberLayton JuleffPadstow SACScad013683.70%NovemberNo Fish RecordedWhiting161463.58%U11JanuaryNo Fish RecordedWhiting161463.58%MarchNo Fish RecordedSeptemberNo Fish RecordedSeptemberSeptemberSeptemberSeptemberSeptemberSeptemberSeptemberSeptember014450.88%SeptemberFreddie WilliamsCamborne AAGarfish11060.71%No Fish RecordedNo Fish RecordedMackerel013848.11%NovemberNo Fish RecordedMackerel013848.11%	January February March April	William Knight No Fish Recorded William Knight No Fish Recorded	ECC Ports SAC	LSD	2	8	0	76.93%
August William Knight ECC Ports SAC Pouting 1 11 0 112.56% September Ashton Niles ECC Ports SAC Bass 3 7 0 42.98% October Layton Juleff Padstow SAC Scad 0 13 6 83.70% November No Fish Recorded December William knight ECC Ports SAC Whiting 1 6 14 63.58% U11 January No Fish Recorded February No Fish Recorded March No Fish Recorded May No Fish Recorded June No Fish Recorded June No Fish Recorded July No Fish Recorded September Freddie Williams Camborne AA Garfish 1 1 0 60.71% October Brayden Williams Camborne AA Mackerel 0 13 8 48.11% No Fish Recorded	January February March April May	William Knight No Fish Recorded William Knight No Fish Recorded Jacob Niles	ECC Ports SAC	LSD Mackerel	0	8	0	76.93% 46.42%
September Ashton Niles ECC Ports SAC Bass 3 7 0 42.98% October Layton Juleff Padstow SAC Scad 0 13 6 83.70% November No Fish Recorded December William knight ECC Ports SAC Whiting 1 6 14 63.58% U11 January No Fish Recorded February No Fish Recorded March No Fish Recorded May No Fish Recorded May No Fish Recorded June No Fish Recorded July No Fish Recorded September Cotober Brayden Williams Camborne AA Garfish 1 1 0 60.71% No Fish Recorded No Fish Recorded May Camborne AA Mackerel 0 13 8 48.11% No Fish Recorded No Fish Recorde	January February March April May June	William Knight No Fish Recorded William Knight No Fish Recorded Jacob Niles William Knight	ECC Ports SAC ECC Ports SAC ECC Ports SAC	LSD Mackerel Mackerel	0	8 13 11	0 0 6	76.93% 46.42% 40.61%
OctoberLayton JuleffPadstow SACScad013683.70%NovemberNo Fish RecordedBCC Ports SACWhiting161463.58%U11JanuaryNo Fish RecordedJanuaryNo Fish RecordedJanuaryNo Fish RecordedJanuaryNo Fish RecordedJanuaryJanuaryNo Fish RecordedJanuary	January February March April May June July	William Knight No Fish Recorded William Knight No Fish Recorded Jacob Niles William Knight Corran Harris	ECC Ports SAC ECC Ports SAC ECC Ports SAC Camborne AA	LSD Mackerel Mackerel Golden Grey Mullet	2 0 0 1	8 13 11 6	0 0 6 9	76.93% 46.42% 40.61% 59.33%
No Fish Recorded December William knight ECC Ports SAC Whiting 1 6 14 63.58% U11 January No Fish Recorded February No Fish Recorded June No Fish Recorded Logan Gould ECC Ports SAC Mackerel 0 14 4 50.88% September October Brayden Williams Camborne AA Mackerel 0 13 8 48.11% No Fish Recorded No Freddie Williams Camborne AA Mackerel 0 13 8 48.11%	January February March April May June July August	William Knight No Fish Recorded William Knight No Fish Recorded Jacob Niles William Knight Corran Harris William Knight	ECC Ports SAC ECC Ports SAC ECC Ports SAC Camborne AA ECC Ports SAC	LSD Mackerel Mackerel Golden Grey Mullet Pouting	2 0 0 1 1	8 13 11 6 11	0 0 6 9	76.93% 46.42% 40.61% 59.33% 112.56%
December William knight ECC Ports SAC Whiting 1 6 14 63.58% U11 January No Fish Recorded	January February March April May June July August September	William Knight No Fish Recorded William Knight No Fish Recorded Jacob Niles William Knight Corran Harris William Knight Ashton Niles	ECC Ports SAC ECC Ports SAC ECC Ports SAC Camborne AA ECC Ports SAC ECC Ports SAC	LSD Mackerel Mackerel Golden Grey Mullet Pouting Bass	2 0 0 1 1 3	8 13 11 6 11 7	0 0 6 9 0	76.93% 46.42% 40.61% 59.33% 112.56% 42.98%
U11 January No Fish Recorded February No Fish Recorded March No Fish Recorded April No Fish Recorded May No Fish Recorded June No Fish Recorded July No Fish Recorded July No Fish Recorded Freddie Williams Camborne AA Garfish No Fish Recorded October Brayden Williams Camborne AA Mackerel No Fish Recorded October No Fish Recorded No Fish Recorded	January February March April May June July August September October	William Knight No Fish Recorded William Knight No Fish Recorded Jacob Niles William Knight Corran Harris William Knight Ashton Niles Layton Juleff	ECC Ports SAC ECC Ports SAC ECC Ports SAC Camborne AA ECC Ports SAC ECC Ports SAC	LSD Mackerel Mackerel Golden Grey Mullet Pouting Bass	2 0 0 1 1 3	8 13 11 6 11 7	0 0 6 9 0	76.93% 46.42% 40.61% 59.33% 112.56% 42.98%
JanuaryNo Fish RecordedImage: Comparison of the content of the	January February March April May June July August September October November	William Knight No Fish Recorded William Knight No Fish Recorded Jacob Niles William Knight Corran Harris William Knight Ashton Niles Layton Juleff No Fish Recorded	ECC Ports SAC ECC Ports SAC ECC Ports SAC Camborne AA ECC Ports SAC ECC Ports SAC Padstow SAC	LSD Mackerel Mackerel Golden Grey Mullet Pouting Bass Scad	2 0 0 1 1 3 0	13 11 6 11 7 13	0 0 6 9 0 0	76.93% 46.42% 40.61% 59.33% 112.56% 42.98% 83.70%
JanuaryNo Fish RecordedImage: Comparison of the content of the	January February March April May June July August September October November	William Knight No Fish Recorded William Knight No Fish Recorded Jacob Niles William Knight Corran Harris William Knight Ashton Niles Layton Juleff No Fish Recorded	ECC Ports SAC ECC Ports SAC ECC Ports SAC Camborne AA ECC Ports SAC ECC Ports SAC Padstow SAC	LSD Mackerel Mackerel Golden Grey Mullet Pouting Bass Scad	2 0 0 1 1 3 0	13 11 6 11 7 13	0 0 6 9 0 0	76.93% 46.42% 40.61% 59.33% 112.56% 42.98% 83.70%
February March No Fish Recorded April No Fish Recorded May No Fish Recorded June June No Fish Recorded July No Fish Recorded August September October Brayden Williams Camborne AA Mackerel Mack	January February March April May June July August September October November December	William Knight No Fish Recorded William Knight No Fish Recorded Jacob Niles William Knight Corran Harris William Knight Ashton Niles Layton Juleff No Fish Recorded	ECC Ports SAC ECC Ports SAC ECC Ports SAC Camborne AA ECC Ports SAC ECC Ports SAC Padstow SAC	LSD Mackerel Mackerel Golden Grey Mullet Pouting Bass Scad	2 0 0 1 1 3 0	13 11 6 11 7 13	0 0 6 9 0 0	76.93% 46.42% 40.61% 59.33% 112.56% 42.98% 83.70%
March No Fish Recorded No Freddie Williams Camborne AA Garfish 1 1 0 60.71% October Brayden Williams Camborne AA Mackerel 0 13 8 48.11% November No Fish Recorded	January February March April May June July August September October November December	William Knight No Fish Recorded William Knight No Fish Recorded Jacob Niles William Knight Corran Harris William Knight Ashton Niles Layton Juleff No Fish Recorded William knight	ECC Ports SAC ECC Ports SAC ECC Ports SAC Camborne AA ECC Ports SAC ECC Ports SAC Padstow SAC	LSD Mackerel Mackerel Golden Grey Mullet Pouting Bass Scad	2 0 0 1 1 3 0	13 11 6 11 7 13	0 0 6 9 0 0	76.93% 46.42% 40.61% 59.33% 112.56% 42.98% 83.70%
April No Fish Recorded No Fish Recorded Unne Unne No Fish Recorded Unne Unne Unne Unne Unne Unne Unne U	January February March April May June July August September October November December	William Knight No Fish Recorded William Knight No Fish Recorded Jacob Niles William Knight Corran Harris William Knight Ashton Niles Layton Juleff No Fish Recorded William knight	ECC Ports SAC ECC Ports SAC ECC Ports SAC Camborne AA ECC Ports SAC ECC Ports SAC Padstow SAC	LSD Mackerel Mackerel Golden Grey Mullet Pouting Bass Scad	2 0 0 1 1 3 0	13 11 6 11 7 13	0 0 6 9 0 0	76.93% 46.42% 40.61% 59.33% 112.56% 42.98% 83.70%
May No Fish Recorded	January February March April May June July August September October November December U11 January February	William Knight No Fish Recorded William Knight No Fish Recorded Jacob Niles William Knight Corran Harris William Knight Ashton Niles Layton Juleff No Fish Recorded William knight	ECC Ports SAC ECC Ports SAC ECC Ports SAC Camborne AA ECC Ports SAC ECC Ports SAC Padstow SAC	LSD Mackerel Mackerel Golden Grey Mullet Pouting Bass Scad	2 0 0 1 1 3 0	13 11 6 11 7 13	0 0 6 9 0 0	76.93% 46.42% 40.61% 59.33% 112.56% 42.98% 83.70%
JuneNo Fish RecordedImage: Control of the contr	January February March April May June July August September October November December U11 January February March	William Knight No Fish Recorded William Knight No Fish Recorded Jacob Niles William Knight Corran Harris William Knight Ashton Niles Layton Juleff No Fish Recorded William knight	ECC Ports SAC ECC Ports SAC ECC Ports SAC Camborne AA ECC Ports SAC ECC Ports SAC Padstow SAC	LSD Mackerel Mackerel Golden Grey Mullet Pouting Bass Scad	2 0 0 1 1 3 0	13 11 6 11 7 13	0 0 6 9 0 0	76.93% 46.42% 40.61% 59.33% 112.56% 42.98% 83.70%
JulyNo Fish RecordedUnit of the control of the	January February March April May June July August September October November December U11 January February March April	William Knight No Fish Recorded William Knight No Fish Recorded Jacob Niles William Knight Corran Harris William Knight Ashton Niles Layton Juleff No Fish Recorded William knight No Fish Recorded No Fish Recorded No Fish Recorded No Fish Recorded	ECC Ports SAC ECC Ports SAC ECC Ports SAC Camborne AA ECC Ports SAC ECC Ports SAC Padstow SAC	LSD Mackerel Mackerel Golden Grey Mullet Pouting Bass Scad	2 0 0 1 1 3 0	13 11 6 11 7 13	0 0 6 9 0 0	76.93% 46.42% 40.61% 59.33% 112.56% 42.98% 83.70%
AugustLogan GouldECC Ports SACMackerel014450.88%SeptemberFreddie WilliamsCamborne AAGarfish11060.71%OctoberBrayden WilliamsCamborne AAMackerel013848.11%NovemberNo Fish Recorded	January February March April May June July August September October November December U11 January February March April May	William Knight No Fish Recorded William Knight No Fish Recorded Jacob Niles William Knight Corran Harris William Knight Ashton Niles Layton Juleff No Fish Recorded William knight No Fish Recorded	ECC Ports SAC ECC Ports SAC ECC Ports SAC Camborne AA ECC Ports SAC ECC Ports SAC Padstow SAC	LSD Mackerel Mackerel Golden Grey Mullet Pouting Bass Scad	2 0 0 1 1 3 0	13 11 6 11 7 13	0 0 6 9 0 0	76.93% 46.42% 40.61% 59.33% 112.56% 42.98% 83.70%
September Freddie Williams Camborne AA Garfish 1 1 0 60.71% October Brayden Williams Camborne AA Mackerel 0 13 8 48.11% November No Fish Recorded	January February March April May June July August September October November December U11 January February March April May June	William Knight No Fish Recorded William Knight No Fish Recorded Jacob Niles William Knight Corran Harris William Knight Ashton Niles Layton Juleff No Fish Recorded William knight No Fish Recorded	ECC Ports SAC ECC Ports SAC ECC Ports SAC Camborne AA ECC Ports SAC ECC Ports SAC Padstow SAC	LSD Mackerel Mackerel Golden Grey Mullet Pouting Bass Scad	2 0 0 1 1 3 0	13 11 6 11 7 13	0 0 6 9 0 0	76.93% 46.42% 40.61% 59.33% 112.56% 42.98% 83.70%
October Brayden Williams Camborne AA Mackerel 0 13 8 48.11% November No Fish Recorded	January February March April May June July August September October November December U11 January February March April May June July	William Knight No Fish Recorded William Knight No Fish Recorded Jacob Niles William Knight Corran Harris William Knight Ashton Niles Layton Juleff No Fish Recorded William knight No Fish Recorded	ECC Ports SAC ECC Ports SAC Camborne AA ECC Ports SAC ECC Ports SAC ECC Ports SAC Padstow SAC	LSD Mackerel Mackerel Golden Grey Mullet Pouting Bass Scad Whiting	2 0 0 1 1 3 0 1	8 13 11 6 11 7 13 6	0 6 9 0 0 6 14	76.93% 46.42% 40.61% 59.33% 112.56% 42.98% 83.70% 63.58%
November No Fish Recorded	January February March April May June July August September October November December U11 January February March April May June July August	William Knight No Fish Recorded William Knight No Fish Recorded Jacob Niles William Knight Corran Harris William Knight Ashton Niles Layton Juleff No Fish Recorded William knight No Fish Recorded	ECC Ports SAC ECC Ports SAC ECC Ports SAC Camborne AA ECC Ports SAC ECC Ports SAC Padstow SAC ECC Ports SAC ECC Ports SAC	LSD Mackerel Mackerel Golden Grey Mullet Pouting Bass Scad Whiting Mackerel	2 0 0 1 1 3 0	8 13 11 6 11 7 13 6	0 6 9 0 0 6 14	76.93% 46.42% 40.61% 59.33% 112.56% 42.98% 83.70% 63.58%
	January February March April May June July August September October November December U11 January February March April May June July August September	William Knight No Fish Recorded William Knight No Fish Recorded Jacob Niles William Knight Corran Harris William Knight Ashton Niles Layton Juleff No Fish Recorded William knight No Fish Recorded	ECC Ports SAC ECC Ports SAC ECC Ports SAC Camborne AA ECC Ports SAC ECC Ports SAC Padstow SAC ECC Ports SAC ECC Ports SAC Camborne SAC	LSD Mackerel Mackerel Golden Grey Mullet Pouting Bass Scad Whiting Mackerel Garfish	2 0 0 1 1 3 0	8 13 11 6 11 7 13 6	0 6 9 0 6 14 4 0	76.93% 46.42% 40.61% 59.33% 112.56% 42.98% 83.70% 63.58% 50.88% 60.71%
2 compared 2 court 2 court of the court of t	January February March April May June July August September October November December U11 January February March April May June July August September October	William Knight No Fish Recorded William Knight No Fish Recorded Jacob Niles William Knight Corran Harris William Knight Ashton Niles Layton Juleff No Fish Recorded William knight No Fish Recorded	ECC Ports SAC ECC Ports SAC ECC Ports SAC Camborne AA ECC Ports SAC ECC Ports SAC Padstow SAC ECC Ports SAC ECC Ports SAC Camborne SAC	LSD Mackerel Mackerel Golden Grey Mullet Pouting Bass Scad Whiting Mackerel Garfish	2 0 0 1 1 3 0	8 13 11 6 11 7 13 6	0 6 9 0 6 14 4 0	76.93% 46.42% 40.61% 59.33% 112.56% 42.98% 83.70% 63.58% 50.88% 60.71%
	January February March April May June July August September October November December U11 January February March April May June July August September October November	William Knight No Fish Recorded William Knight No Fish Recorded Jacob Niles William Knight Corran Harris William Knight Ashton Niles Layton Juleff No Fish Recorded William knight No Fish Recorded Fish Recorded No Fish Recorded	ECC Ports SAC ECC Ports SAC Camborne AA ECC Ports SAC ECC Ports SAC Padstow SAC ECC Ports SAC ECC Ports SAC Camborne SAC	Mackerel Mackerel Golden Grey Mullet Pouting Bass Scad Whiting Mackerel Garfish Mackerel	2 0 0 1 1 3 0 1	13 11 6 11 7 13 6	0 6 9 0 0 6 14 4 0 8	76.93% 46.42% 40.61% 59.33% 112.56% 42.98% 83.70% 63.58% 60.71% 48.11%

10.0 Best of each species recorded from the shore in 2022.

Species	1b	0Z	dms	Name	Club
Ballan Wrasse	4	14	3	Mark Bidgood	St Columb SAC
Bass	9	14	15	Ed Schlifke	Padstow SAC
Blonde Ray	12	9	0	Peter Hersey	ECC Ports SAC
Bull Huss	12	12	9	Joe Gould	Truro City SAC
Coalfish	4	8	0	Sean Haley	ECC Ports SAC
Cod	8	2	15	Joe Gould	Truro City SAC
Conger	37	6	8	Peter Hersey	ECC Ports SAC
Couch's bream	1	6	12	Chris Bird	ECC Ports SAC
Cuckoo Wrasse	1	4	15	Alan Rule	Camborne AA
Dab	1	1	1	Chris Bird	ECC Ports SAC
Flounder	2	11	0	Simon Toms	Truro City SAC
Gilthead Bream	6	11	13	Ed Schlifke	Padstow SAC
Golden Grey Mullet	2	5	3	Ron Morris	St Columb SAC
Herring	0	9	14	Chris Bird	ECC Ports SAC
LSD	3	0	13	Martin Flack	Camborne AA
Mackerel	1	15	0	Mark Augarde	Camborne AA
Pollack	6	15	2	Joe Gould	Truro City SAC
Pouting	1	11	0	Sean Haley	ECC Ports SAC
Pouting	1	11	0	William Knight	ECC Ports SAC
Red Mullet	1	11	14	Stuart Beardsley	St Columb SAC
Scad	1	1	2	Chris Bird	ECC Ports SAC
Shore Rockling	0	8	0	Joe Gould	Truro City SAC
Small Eyed Ray	11	10	0	Sean Haley	ECC Ports SAC
Spotted ray	6	1	0	Sean haley	ECC Ports SAC
Starry Smoothound	14	1	15	Tim Rogers	Tintagel SAC
Thick Lipped Mullet	6	13	6	Mark Reed	St Columb SAC
Thin Lipped Mullet	2	13	5	Garry Boyde	Tintagel SAC
Thornback Ray	11	11	8	Dennis Tregaskis	Truro City SAC
Three Bearded Rockling	1	12	4	Chris Bird	ECC Ports SAC
Tope	24	11	1	Joe Gould	Truro City SAC
Tub Gurnard	1	5	3	Andy Bicknell	St Columb SAC
Turbot	1	2	0	Peter Hersey	ECC Ports SAC
Whiting	2	5	12	Chris Bird	ECC Ports SAC

11.0 100% specimen shore caught fish caught from the shore in 2022 **January** Mark Reed St Columb SAC Thick Lipped Mullet 103.07% 1 14 0 January Rob Franklin Camborne AA **Mackerel** 107.05% 2 **Chris Bird ECC Ports SAC** whiting 12 104.92% January Coalfish 4 8 0 January Sean Haley **ECC Ports SAC** 257.07% Sean Haley **ECC Ports SAC Pouting** 1 11 0 112.58% January 2 15 **January** Joe Gould Truro City SAC Cod 148.78% **Simon Toms** Truro City SAC Thick Lipped Mullet 6 10 March 103.11% 6 12 March **Roy Moore** St Columb SAC Thick Lipped Mullet 118.77% Mark Reed St Columb SAC Thick Lipped Mullet 6 13 130.28% March 5 10 10 March **Bryan Robinson Padstow SAC** Thick Lipped Mullet 107.94% 9 Ed Schlifke **Padstow SAC** 14 15 124.17% April Bass Gilthead Bream 2 April Chris Gamble St Columb SAC 11 4 240.39% April 2 0 **ECC Ports SAC** Gilthead bream 102.50% **Peter Hersey** 11 10 0 Sean Haley **ECC Ports SAC** 101.09% April **Small Eved Ray Gareth Marshall** May Camborne AA **Starry Smoothound** 13 **12** 4 137.65% 12 2 May **Sean Haley ECC Ports SAC** Starry Smoothound 0 121.25% May **ECC Ports SAC** 12 9 0 **Peter Hersey Blonde Ray** 104.69% 10 10 May Sean Haley **ECC Ports SAC** Starry Smoothound 106.56% 7 **Truro City SAC** 11 **June** Joe Gould Starry smoothound 114.64% **Tintagel SAC** Starry Smoothound 14 1 **15** 141.20% **Tim Rogers June Dennis Tregaskis Truro City SAC** Thornback Ray 11 11 8 101.92% July July **Simon Toms Truro City SAC Starry Smoothound** 10 0 8 100.31% July Ed Schlifke **Padstow SAC** Gilthead Bream 6 11 13 134.74% July **Chris Bird ECC Ports SAC** Starry Smoothound 13 6 8 134.06% 0 July **Peter Hersey ECC Ports SAC** Starry Smoothound 10 10 106.25% 10 14 0 July A J Roseby **Mevagissev SAC** Starry Smoothound 108.73% 4 **Simon Toms Truro City SAC Red Mullet** August 101.59% **Simon Toms Truro City SAC** Starry Smoothound 13 8 133.43% August 24 11 1 August Joe Gould **Truro City SAC** Tope 123.46% 1 15 August Alan Rule Camborne AA Cuckoo Wrasse 4 116.27% August **Anthony Dunn Padstow SAC** Gilthead Bream 13 102.29% 1 2 1 **ECC Ports SAC** Scad 106.94% August **Chris Bird** 11 **ECC Ports SAC Pouting** 1 0 August William Knight 112.56% 3 Triggerfish 12 111.98% September Sue Rule Camborne AA 0 12 October **Gareth Marshall** Camborne AA Bass 100.61% **Truro City SAC** 1 6 11 October Joe Gould **Red Mullet** 113.58% 1 12 October Chris Bird **ECC Ports SAC Tub Gurnard** 0 116.73% 1 8 **Chris Bird ECC Ports SAC Red Mullet** 10 132.50% October Sean Haley **ECC Ports SAC Pollack 12** 0 109.37% October 1 7 **Stuart Beardsley** St Columb SAC **Red Mullet** 6 112.17% November November **Stuart Beardsley** St Columb SAC **Red Mullet** 11 14 139.33% Mark Augarde **15** 0 November Camborne AA Mackerel 110.58% 0 December Sean haley **ECC Ports SAC** Spotted ray 6 121.25% 37 **ECC Ports SAC** 6 8 143.88% December **Peter Hersey** Conger 28 10 0 December **Sean Haley ECC Ports SAC** Conger 110.10% **Simon Toms** Thick lipped mullet 11 108.36% December **Truro City SAC** December **Joe Gould Truro City SAC** Coalfish 15 0 110.71%

12.0 CFSA Boat Fishing returns 2022.

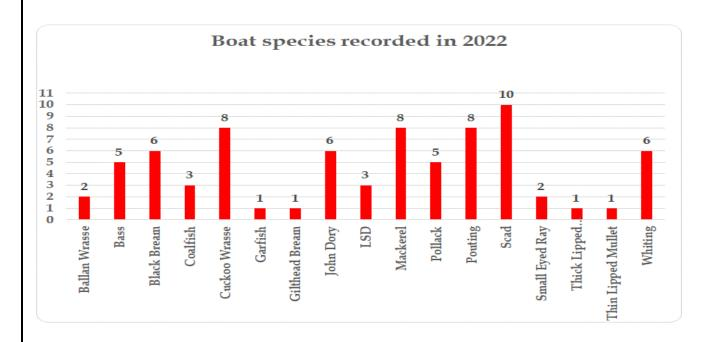
12.1 CFSA Boat fish returns summary for 2022.

Total number of boat specimens recorded	74
Number of boat specimens recorded by senior men (over 50% of specimen weight)	70
Number of boat specimens recorded by senior ladies (Over one day minimum size)	4
Number of boat specimens recorded by junior U16 (Over one day minimum size)	0
Number of boat specimens recorded by Junior U11 (Over one day minimum size)	1
Total number of boat specimens over 100% specimen weight	13
Total number of species recorded from the boat	17
Total number of CFSA member clubs recording fish from the boat	10
Number of anglers recording boat specimens	35

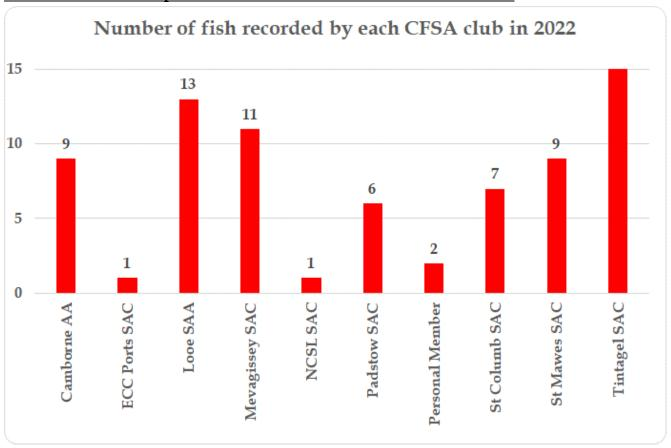
3.0 New CFSA boat records capturnere were no new CFSA boat records in			
	17		

14.0 Boat fish specimens recorded in 2022.

14.1 Number of boat specimens recorded for each species in 2022.



14.2 Number of boat specimens recorded for each CFSA member club.



15.0 CFSA Boat County Championship 2022

Top 10 Senior Men.

1	Nigel Rundle	Tintagel SAC	6	511.31%
2	Jason Hawke	Camborne AA	5	420.91%
3	Ron Moody	St Columb SAC	4	300.54%
4	Shaun Brewer	Tintagel SAC	3	253.91%
5	Adrian Prisk	Looe SAA	2	222.61%
6	Nick Tops	Tintagel SAC	2	220.89%
7	Bob Woodman	Looe SAA	2	203.20%
8	AJ Roseby	Personal Member	3	200.61%
9	Mark Williams	Mevagissey SAC	3	188.78%
10	John Harris	Looe SAA	2	186.08%

Ladies

1	Jasmine William	Camborne AA	3	164.36%
2	Julia Roseby	Personal Members Club	1	52.24%

Under 16

No fish weighed

Under 11

16.0 Best boat caught specimens of each species in 2022

Species	Lb	Oz	Dms	Angler	Club
Ballan Wrasse	5	3	4	Nigel Rundle	Tintagel SAC
Bass	10	7	9	Bob Woodman	Looe SAA
Black Bream	2	10	5	Ian Young	Tintagel SAC
Coalfish	5	12	9	Nigel Rundle	Tintagel SAC
Cuckoo Wrasse	1	9	9	Nigel Rundle	Tintagel SAC
Garfish	2	4	2	Ben Taylor	St Mawes SAC
Gilthead Bream	5	11	15	Mike Bryant	St Columb SAC
LSD	2	11	14	Jason Hawke	Camborne AA
Mackerel	1	2	8	Steve Rodding	Padstow SAC
Pollack	13	0	3	Bob Woodman	Looe SAA
Pouting	2	14	2	Ron Moody	St Columb SAC
Scad	1	7	2	Gary Hitchings	St Mawes SAC
Small Eyed Ray	9	2	12	Adrian Prisk	Looe SAA
Whiting	2	3	0	Jason Hawke	Camborne AA

17.0 Fish recorded over 100% of the specimen weight in 2022

April	Nick Tops	Tintagel SAC	Ballan Wrasse	6	8	5	137.26%
April	John Wicks	NCSL SAC	Black Bream	3	10	14	113.20%
April	Adrian Prisk	Looe SAA	Thin Lipped Mullet	2	14	0	135.27%
May	Jason Hawke	Camborne AA	Small Eyed Ray	11	1	5	105.52%
August	Steve Rodding	Padstow SAC	Scad	1	6	1	110.32%
August	Gary Hitchings	St Mawes SAC	Scad	1	7	2	115.70%
August	Colin Sweet	ECC Ports SAC	Scad	1	5	0	105.00%
August	Mike Bryant	St Columb SAC	Gilthead Bream	5	11	15	114.90%
August	Bob Woodman	Looe SAA	Bass	10	7	9	110.26%
October	Jon Ball	Looe SAA	John Dory	6	1	0	105.44%
October	Jon Ball	Looe SAA	John Dory	6	0	0	104.37%
December	Nigel Rundle	Tintagel SAC	Ballan Wrasse	5	3	4	109.51%

18.0 CFSA Boat Annual awards 2022

Gentleman's Boat Champion of Cornwall: Nigel Rundle Tintagel SAC 6 Species 511.31%

(Wins Senior Boat Champion Trophy)

Runner up to Gentleman's Boat Champion: Jason Hawke Camborne AA 5 Species 420.91 %

(Wins Runner up Trophy)

Lady Boat Champion of Cornwall: Jasmine Williams Camborne AA 3 Species 164.36%

(Wins Lady Boat Champion Trophy)

Runner up to Lady Boat Champion: Julia Roseby Personal Members Club 1 Species 52.24%

(Wins Runner up Trophy)

Boat Champion of Champions: Nigel Rundle Tintagel SAC 6 Species 511.31%

(Wins Champion of Champions Trophy)

Federation Shield: Nigel Rundle Tintagel SAC 6 Specimens over 50%

(Most Specimens 2 of each Species)

The Founders Trophy: Nick Tops Tintagel SAC 137.26 %

(Best Boat Caught Specimen) Ballan Wrasse 6.8.5

Matt Summers Trophy: Jasmine Williams Camborne AA 67.57%

(Best Boat Caught Specimen by a Lady) Cuckoo Wrasse 1.1.9

The Manacles Shield: Bob Woodman Looe SAA 110.26 %

(Best Boat Caught Bass) Bass 10.7.9

Secretary's Cup W Ireland Rose Bowl: No Winner

(Best Boat Caught Shark)

Tope Angling Club Trophy: No Winner

(Best Boat Caught Tope)

Bob Greenough Presidents Cup: No Winner

(Best Boat Caught Conger)

The Pells Trophy: Mike Bryant St Columb SAC 114.90%

(Best Boat Caught Bream) Gilthead Bream 5.11.15

Falmouth Shark Club Trophy: No Winner

(Best Boat Caught Bullhuss)

Jim Taylor Chairman's Trophy: No Winner

(Best Boat Caught Flatfish)

Falmouth & Dist AC Cup: Bob Woodman Looe SAA 92.94%

(Best Boat Caught Pollack, Ling and Coalfish) Pollack 13.0.3

C.F.S.A Recorders Trophy: Ron Moody St Columb SAC 144.91%

(Best Returns Jan 1st – Mar 31st) 2 **Specimens**

Bass Southwest Tankard: Jason Hawke Camborne AA 105.52 %

(Best Boat Caught Ray) Small Eyed Ray 11.1.5

Garrison S.A.C Boat Wrasse Trophy: Nick Tops Tintagel SAC 137.26%

(Best Boat Caught Wrasse)

Ballan Wrasse 6.8.5

Sea Angler Magazine Trophy: No winner

(Best Boat Caught Cod)

Ralph Elcox Secretary 50th Anniversary Cup Ron Moody St Columb SAC 88.74%

(Best Boat Total Percentage Cod, Pouting, Whiting)

Pouting 2.14.2

W J Willmot Memorial Cup Steve Rodding Padstow SAC 8 Species

(Most Specimens Boat & Shore, 1 of each specie) 571.97%

(Joint species with Jasmine Williams, CAA but awarded to Steve Rodding based on % of specimens)

19.0 Junior Boat Awards and Competition Winners.

Junior Boat Champion 11-16 Years: No Winner

Junior Champion 11-16 Years (Runner Up): No Winner

Junior Boat Champion Under 11 Years: Emily Moody St Columb SAC 46.00 %

Junior Boat Champion Under 11 Years) (Runner Up): No Winner

The North Coast Shield: Emily Moody St Columb SAC 46.00 %

(Best boat caught specimen 11-16 Years) Pouting 1.7.15

South Coast Shield: Emily Moody St Columb SAC 46.00 %

(Best boat caught specimen 11 and under) Pouting 1.7.15

The Kernow Cup: Emily Moody St Columb SAC 46.00 %

(Best boat caught specimen by junior female) Pouting 1.7.15

The Bass Trophy: None recorded

(Best boat caught Bass by a junior)

The Mackerel Trophy: No Winner

(Best boat caught mackerel by a junior)

Heathcoats Perpetual Pollack Cup: No Winner

(Best boat caught Pollack by a junior)

The Dogfish Trophy: No Winner

(Best boat caught dogfish by a junior)

Falmouth Shark Club Junior Boat Trophy: Emily Moody St Columb SAC 46.00 %

(Discretionary Awarded by C.F.S.A Recorder)

Peter Bottono Discretionary Boat Trophy: Emily Moody St Columb SAC 46.00 %

(Discretionary Awarded by C.F.S.A Recorder)

C.F.S.A Skippers Trophy %

(Best 10 Species caught on Charter Boat by CFSA members in 2022)

No Winner

20.0 C.F.S.A Boat Fish of the Month Awards 2022.

Senior Men

January	Jason Hawke	Camborne AA	LSD	2	11	14	91.40%
February	No Fish Weighed						
March	Marcus Watts	Mevagissey SAC	Thick Lipped Mullet	3	13	9	85.55%
April	Nick Tops	Tintagel SAC	Ballan Wrasse	6	8	5	137.26%
May	Jason Hawke	Camborne AA	Small Eyed Ray	11	1	5	105.52%
June	Jason Hawke	Camborne AA	Scad	1	2	7	92.06%
July	Bob Woodman	Looe SAA	Pollack	13	0	3	92.94%
August	Gary Hitchings	St Mawes SAC	Scad	1	7	2	115.70%
September	Andy Belcher	St Mawes SAC	Scad	1	3	5	96.65%
October	Jon Ball	Looe SAA	John Dory	6	1	0	105.44%
November	Jason Hawke	Camborne AA	Whiting	2	3	0	58.38%
December	Nigel Rundle	Tintagel SAC	Ballan Wrasse	5	3	4	109.51%

Ladies

January	No Fish Weighed						
February	No Fish Weighed						
March	No Fish Weighed						
April	No Fish Weighed						
May	No Fish Weighed						
June	No Fish Weighed						
July	No Fish Weighed						
August	Jasmine Williams	Camborne AA	Cuckoo Wrasse	1	1	9	67.57%
September	Julia Roseby	Personal Member	Pollack	7	5	0	52.24%
October	No Fish Weighed						
November	No Fish Weighed						
December	No Fish Weighed						

Juniors - 11 to 16 years.

January	No Fish Weighed			
February	No Fish Weighed			
March	No Fish Weighed			
April	No Fish Weighed			
May	No Fish Weighed			
June	No Fish Weighed			
July	No Fish Weighed			
August	No Fish Weighed			
September	No Fish Weighed			
October	No Fish Weighed			
November	No Fish Weighed			
December	No Fish Weighed			

Juniors - Under 11

January	No Fish Weighed						
February	No Fish Weighed						
March	No Fish Weighed						
April	No Fish Weighed						
May	No Fish Weighed						
June	No Fish Weighed						
July	No Fish Weighed						
August	Emily Moody	St Columb SAC	Pouting	1	7	15	46.00%
September	No Fish Weighed						
October	No Fish Weighed						
November	No Fish Weighed						
December	No Fish Weighed						

21.0 Boat Competition Awards 2022.

(C.F.S.A Closed Boat Dinghy Competition (Individual)

(Individual) Winner: No Winner

(Wins the Watney Mann Cup)

C.F.S.A Closed Dinghy Competition (Pairs)

((Wins Bay Hotel Cup))

Winners: No winner

C.F.S.A Easter Boat Competition (Individual)

(Wins Garrisons Presidents Cup)

(Individual) Winner No Winner

(Pairs) Winners: No Winner

(Wins R Marshall Garrison Cup)

C.F.S.A Closed Boat Competition

(Individual) Winner: No Winner

(Wins Westward Television Closed Boat Trophy)

(Individual) Runner up: Duncan Randoll (Wins Closed Boat Cup)

C.F.S.A Closed Boat Competition (Pairs)

(Pairs) Winners: No Winner

(Pairs) Runners:

C.F.S.A Closed Boat Competition (4-a-side) (Wins Newquay Rowing Club Shield)

4-a-side Winners: No Winner

4 a-side Runners up: No Winner

CFSA October Catch back Competition

No Winner

CFSA Junior boat Festival - August 2022

Junior Boat (11-16)

Winner wins the Alma Everett cup custodian Trophy

Position	Name	Club	Species	Weight	%
Winner	No fish weighed				
Runner up					

Junior Boat (U11)

Winner wins the Alma Everett cup custodian Trophy

Position	Name	Club	Species	Weight	%
Winner	Emily Moody	St Columb SAC	Pouting	1.7.7	59.79%
Runner up	No fish weighed				

CFSA Fish of the Month Boat Final Competition

Position	Name	Club	Species	Weight		ht	%
1	John Harris	Looe SAA	Black Bream	2	9	10	119.07
2	No Other fish recorded						

22.0 Cornish Federation of Sea Anglers shore records 2022.

Species	Imperial	Metric	Captor	Club	Year
Amberiack (Guinean)	2.2.9	0.98	Ben Adams	Camborne AA	2004
Anglerfish	45.0.0	20.412	Mike Osborne	Camborne AA	1968
Atlantic Bonito	0.10.15	0.310	Colin Mills	Redruth SAA	2015
Bass	16.8.9	7.500	Kevin Eddy	Redruth SAA	2013
Bream (Black)	4.13.0	2.183	Jimmy Harvey	Hayle SAC	1985
Bream (Couch's)	2.10.12	1.212	Alan Rule	Camborne AA	2019
Bream (Gilthead)	10.11.7	4.860	Ben Taylor	St Mawes SAC	2017
Bream (Pandora)	1.8.7	0.692	Philip Jewell	Camhell Green SAC	2001
Bream (Rays)	2.4.1	1.022	Dave Symons	Camhell Green SAC	2008
Bream (Red)	3.0.10	1.377	Terry Smith	St Columb SAC	1978
Bream (White)	2.5.9	1.061	Nicky Pryor	Camborne AA	2020
Brill	3.3.0	1.446	John Allen	Camborne AA	1965
Bull Huss	19.5.0	8.533	Peter Hersey	ECC Ports SAC	2019
Coalfish	20.6.0	9.242	Dave Cook	Treninnick Tavern AC	1982
Cod	26.5.0	11.935	Steve Retallick	Camborne AA	1991
Conger	49.12.0	22.566	Matthew Pengelly	Looe SAA	1997
Dab	1.15.3	0.884	Jeff Rose	Personal Member	1976
Dogfish (Lesser Spotted)	4.2.11	1.89	Gary Beckerleg	St Newlyn East SAC	1982
Flounder	4.1.0	1.843	Geoff Roper	Raleigh SAC	2007
Forkbeard (Lesser)	1.0.13	0.476	Andy Dolling	Grenville SAC	2013
Garfish:	3.4.12	1.496	John Williams	Carnell Green SAC	1995
Garfish (Short Nose)	0.9.4	0.262	Richard Bates	Camhell Green SAC	1997
Gurnard (Grey):	1.10.8	0.751	Peter El-Balawi	Treninnick Tavern AC	1998
Gurnard (Red)	2.14.0	1.304	Gary Griffiths	Sailors AC	2000
Gurnard (Tub)	5.4.2	2.385	Steve Trevenna	Camhell Green SAC	1984
Haddock	3.0.7	1.332	Spencer Gray	Camborne AA	2016
Hake	2.8.8	1.148	Winston May	Clinton Arms SAC	1981
Herring	1.1.4	0.489	Robert Davey	Mevagissey SAC	2001
John Dory	2.14.1	1.305	John Brown	Mawnan AC	1980
Ling	15.8.7	7.043	Jason Hawke	Camborne AA	2010
Lumpsucker	7.12.5	3.524	Peter Clark	Garrison SAC	1981
Mackerel	3.0.1	1.363	Steve Husher	Heathcoats AC	1977
Mackerel (Chub)	1.15.1	0.8815	F J Williams	Camhell Green SAC	2013
Megrim	2.6.1	1.079	John Williams	Camhell Green SAC	1987
Monkfish	52.0.0	23.587	Jim Swann	St Mawgan SAC	1965
Mullet (Golden Grey)	2.13.14	1.301	Jason Harris	Cornish Choughs SAC	2008
Mullet (Red)	2.5.13	1.072	Spencer Gray	Camborne AA	2019
Mullet (Thick Lipped)	7.6.5	3.354	Steve Retallick	Camborne AA	1995
Mullet (Thin Lipped)	7.0.3	3.18	Steve Malliska	Redruth SAA	2012
Plaice	5.12.8	2.622	Arthur Brock	Roche SAC	1968
Pollack	13.4.10	6.028	Steve Badcock	Waggoners SAC	1995
Poor Cod	0.9.8	0.269	Dave Jacobs	Looe SAA	2001
Pouting	2.14.11	1.324	David Johns	Falmouth Docks SAC	1978
Ray (Blonde)	26.15.2	12.222	Mark Reed	St Columb SAC	2016
Ray (Cuckoo)	4.10.0	2.098	Chris Wills	Redruth SAA	1981
Ray (Electric)	52.11.0	23.899	Mark Wills	Falmouth Docks SAC	1980
Ray (Small Eyed)	14.2.11	6.426	Tony Martinez	Personal Member	1981
Ray (Spotted)	7.15.2	3.604	Peter Hersey	ECC Ports SAC	2020
Ray (Sting)	24.2.0	10.943	Peter Holm	Chacewater SAC	1968
Ray (Thornback)	15.4.6	6.931	Paul Hawken	Grenville SAC	2015

CFSA shore records (continued)

Rockling (3 Bearded):	3.12.14	1.725	Mike Negus	Camhell Green SAC	2001
Rockling (Shore)	1.9.2	0.712	John Williams	Camhell Green SAC	2005
Scad	2.5.13	1.072	Ken Rail	S.W.E.B. SAC	1977
Shad (Allis)	1.11.5	0.774	Dave Buckby	Mawnan AC	1982
Shad (Twaite)	2.0.6	0.918	William Jenkin	Hayle SAC	1988
Shark (Blue)	25.8.0	11.567	George Anthony	Heathcoats AC	1975
Smooth Hound	10.3.1	4.623	Simon Toms	Truro City SAC	2007
Smoothound (Starry)	16.13.13	7.65	Adrian Hill	Truro City SAC	1987
Sole (Dover)	3.3.14	1.471	Max Saunders	Treninnick Tavern AC	1986
Sole (Lemon)	0.9.0	0.255	Nigel Parish	Grenville SAC	2002
Spurdog	12.15.12	5.89	Brian Willmott	Personal Member	1975
Sunfish	43.8.0	19.731	Stan Hoskin	Camborne AA	1975
Tope	49.0.0	22.226	John Kendrick	Camborne AA	1976
Trigger-Fish	4.12.5	2.165	Sue Rule	Camborne AA	2015
Tunny(Big Eyed)	66.12.0	30.277	Andrew Pascoe	Mounts Bay AS	1985
Turbot	10.9.12	4.812	Colin Phillips	Camborne AA	1967
Weaver (Greater)	1.12.0	0.794	Les Chapple	Mounts Bay AS	1961
Weaver (Greater)	1.12.0	0.794	Jeff Rose	Personal Member	1975
Whiting	3.9.13	1.639	Shaun Rabey	ECC ports SAC	2012
Wrasse (Ballan)	8.4.0	3.742	Roy Buddle	Truro City SAC	1976
Wrasse (Corkwing)	0.12.4	0.347	Leigh Kimbrell	Grenville SAC	2003
Wrasse (Cuckoo)	1.9.8	0.711	Sue Rule	Camborne AA	2016

23.0 Cornish Federation of Sea Anglers - Ladies shore records list.

Species	Imperial Weight	Metric Weight	Captor	Club	Year
Bass	7.3.3	3.208	Josie Tucker	ECC Ports SAC	2017
Bream (Couch's)	1.15.1	0.88	Sue Rule	Camborne AA	2019
Bream (Gilthead)	4.5.4	1.964	Natalie King	St Columb SAC	2017
Bull Huss	13.13.14	6.272	Sue Rule	Camborne AA	2013
Coalfish	2.4.5	1.029	Sue Rule	Camborne AA	2012
Cod	12.2.12	5.521	Sue Rule	Camborne AA	2018
Conger	34.6.9	15.608	Sue Rule	Camborne AA	2013
Dab	0.12.11	0.36	Mia Culmer	Padstow SAC	2016
LSD	3.14.13	1.78	Sue Rule	Camborne AA	2021
Flounder	3.2.0	1.417	Rona Britts	Grenville SAC	2004
Garfish	1.13.7	0.835	Sue Rule	Camborne AA	2018
Gurnard (Red)	1.9.11	0.728	Danielle Wills	Camborne AA	2005
Gurnard (Tub)	1.5.4	0.603	Clare Gould	ECC Ports SAC	2015
Herring	0.9.6	0.266	Diane Blight	Truro City SAC	2003
Mackerel	1.10.7	0.749	Sue Rule	Camborne AA	2011
Mullet (Golden Grey)	2.4.11	1.04	Alison Maddern	Mounts Bay AS	2005
Mullet (Thick Lipped)	4.5.0	1.956	Gail Latham	Raleigh SAC	2007
Plaice	2.9.6	1.173	Julia Roseby	Mevagissey SAC	2016
Pollack	9.11.9	4.41	Sue Rule	Camborne AA	2019
Pouting	1.12.1	0.795	Sue Rule	Camborne AA	2021
Ray (Small Eyed)	9.11.4	4.41	Sue Rule	Camborne AA	2019
Ray (Thornback)	11.4.1	5.105	Julia Roseby	Mevagissey SAC	2016
Ray (Spotted)	5.9.12	2.545	Josie Tucker	ECC Ports SAC	2017
Rockling (3 Bearded)	2.12.11	1.267	Sue Rule	Camborne AA	2009
Rockling (Shore)	1.0.10	0.472	Heather Allwright	Camborne AA	2003
Scad	1.3.1	0.54	Sue Rule	Camborne AA	2019
Striped Red Mullet	0.13.8	0.383	Sue Rule	Camborne AA	2003
Starry smooth hound	11.12.9	5.345	Josie Tucker	ECC Ports SAC	2017
Tope (calculated)	23.1.5	10.47	Jasmine Williams	Camborne AA	2021
Trigger-Fish	4.12.6	2.165	Sue Rule	Camborne AA	2015
Turbot	1.6.10	0.642	Julia Roseby	Mevagissey SAC	2018
Whiting	1.6.14	0.644	Sue Rule	Camborne AA	2013
Wrasse (Ballan)	5.12.12	2.629	Holly Vinter	Mounts Bay AS	2012
Wrasse (Cuckoo)	1.9.8	0.723	Sue Rule	Camborne AA	2016

24.0 Cornish Federation of Sea Anglers Junior Shore (11-16) Records.

Species	Imperial	Metric	Captor	Club	Year
Almaco Jack	0.12.10	0.358	Todd Robinson	Mounts Bay AS	2007
Bass	10.13.0	4.904	Dean Marriott	Raleigh SAC	2002
Bream (Couch's)	0.15.9	0.441	Jason Rule	Camborne AA	2006
Bream (Gilthead)	5.2.4	2.332	Darrel Rule	Camborne AA	2006
Bullhuss	12.11.0	5.755	Jason Rule	Camborne AA	2007
Chub Mackerel	1.0.2	0.458	Leo Pryor	Camborne AA	2018
Coalfish	1.3.1	0.541	Ryan Hendra	Carnhell Green SAC	2002
Cod	6.13.8	3.104	James Strevens	Raleigh SAC	2003
Conger	22.9.9	10.2501	Kieren Faisey	Mounts Bay AS	2010
Dab	1.1.8	0.496	James Stevens	Raleigh SAC	2003
Dogfish (Lesser Spotted)	3.1.1	1.391	Andrew Harvey	Mounts Bay AS	2004
Flounder	2.13.0	1.275	Gemma Sage	Looe SAA	2002
Flounder	2.13.0	1.275	Dean Marriot	Raleigh SAC	2002
Garfish	1.14.15	6.877	Michael Williams	Camborne AA	2003
Gurnard (Red)	1.0.13	0.476	Sam Morris	Grenville SAC	2006
Gurnard (Tub)	1.9.3	0.714	Andrew Harvey	Mounts Bay AS	2005
Herring	0.10.1	0.286	Colin Blight	Truro R.B. Legion AC	2002
John Dory	1.2.3	0.515	Josh Attreed	ECC Ports SAC	2016
Ling	8.6.14	3.824	Andrew Harvey	Mounts Bay AS	2004
Mackerel	2.13.14	1.3	Jason Rule	Camborne AA	2009
Mackerel (Spanish)	1.2.8	0.525	Josh Mills	Redruth SAA	2006
Mullet (Golden Grey)	2.6.0	1.077	Vanessa Symonds	Helston & Dist SAC	2009
Mullet (Stripped Red))	1.0.12	0.475	Talek Gerrard	Mounts Bay AS	2007
Mullet (Thick Lipped)	5.6.0	2.438	Hannah Prisk	Liskeard and District SAC	2016
Mullet (Thin Lipped)	2.11.11	1.220	Aaron Prisk	Looe SAA	2018
Plaice	3.4.14	1.499	Kevin Griffiths	Mounts Bay AS	2004
Pollack	7.4.4	3.296	Andrew Harvey	Mounts Bay AS	2005
Pouting	1.5.0	0.595	Dean Marriott	Raleigh SAC	2004
Ray (Small Eyed)	7.3.13	3.283	Jason Rule	Camborne AA	2008
Ray (Spotted)	3.15.2	1.79	Lottie Naylor	Perranporth SAC	2016
Ray (Thornback)	12.1.0	5.471	James Strevens	Raleigh SAC	2003
Rockling (3 Bearded)	2.4.11	1.04	Todd Robinson	Mounts Bay AS	2007
Rockling (Shore)	1.2.14	0.535	Alex Rundle	Tintagel SAC	2004
Scad	1.3.9	0.555	Lilly Bate	Padstow SAC	2018
Starry Smoothound	6.4.0		Jago Davis	St Columb SAC	2019
Triggerfish	3.8.6	1.599	Talek Gerrard	Mounts Bay AS	2006
Turbot	1.3.10	0.556	Doran Williams	Camborne AA	2006
Whiting	1.6.9	0.64	Hannah Prisk	Liskeard & Dist	2010
Wrasse (Ballan)	5.10.6	2,563	Liam Hughes	Camborne AA	2006
Wrasse (Corkwing)	0.8.5	0.236	Andrew Harvey	Mounts Bay AS	2004
Wrasse (Cuckoo)	1.3.0	0.539	Todd Robinson	Mounts Bay AS	2007
TTASSE (CUCKOU)	1.5.0	0.009	Total Robinson	Mounts Day Ao	2007

25.0 Cornish Federation of Sea Anglers Junior Shore (Under 11) Records

Species	Imperial	Metric Weight	Captor	Club	Year
Bass	8.4.2	3.745	William Wilkinson	Probus SAC	2010
Bream (Couch's)	0.15.2	0.429	Henry Wilson	St Mawes SAC	2003
Bream (Gilthead)	4.5.8	1.97	Joe Gould	Truro City SAC	2004
Bullhuss	12.11.15	5.781	Riley Tomkinson	Padstow SAC	2019
Cod	5.10.1	2.554	Talan James	Looe SAA	2016
Conger	25.7.2	11.56	Talan James	Looe SA	2016
Dab	0.11.10	0.330	Cruz Rule	Camborne AA	2016
Dogfish (Lesser	3.0.4	1.368	Cressey Knuckey	Camborne AA	2006
Flounder	3.1.3	1.3935	Lily Bate	Padstow SAC	2017
Garfish	1.9.3	0.714	Jason Rule	Camborne AA	2005
Gurnard (Red)	0.9.5	0.264	Todd Robbinson	Mounts Bay AS	2004
Herring	0.8.9	0.242	Jason Rule	Camborne AA	2005
Mackerel	1.5.0	0.595	Sam Dawson	Kenwyn SAC	2003
Mullet (Golden Grey)	2.8.2	1.137	Perran Willey	Mounts Bay AS	2010
Mullet (Thick Lipped)	4.14.6	2.222	Hannah Prisk	Liskeard & Dist SAC	2007
Plaice	1.10.0	0.737	Jack Condick	Kenwyn SAC	2003
Pollack	4.1.5	1.851	Talan James	Looe SAA	2016
Pouting	1.6.4	0.631	Josh Symons	Carnhell Green SAC	2008
Rockling (3 Bearded)	2.7.0	1.106	Talon James	Looe SAA	2014
Rockling (Shore)	0.11.0	0.312	Hannah Prisk	Liskeard & Dist SAC	2009
Scad	1.3.15	0.565	Ollie Marshall	Camborne AA	2016
Sole (Dover)	0.13.3	0.374	Cressie Knuckey	Camborne AA	2005
Striped Red Mullet	1.4.2	0.624	Sam Morris	Grenville SAC	2003
Trigger-Fish	3.1.5	1.397	Aidan Tremeer	Mounts Bay AS	2006
Whiting	0.15.0	0.425	Hannah Prisk	Liskeard & Dist SAC	2008
Wrasse (Ballan)	4.9.10	2.087	Talwyn Craddock	Mevagissey SAC	2006
Wrasse (Corkwing)	0.8.2	0.23	Jon Davey	Mevagissey SAC	2003
Wrasse (Cuckoo)	0.13.8	0.383	Aidan Tremeer	Mounts Bay AS	2005

26.0 Cornish Federation of Sea Anglers boat records 2022.

Senior boat records list

Species	Imperial	Metric	Combon	Clark	Year
	Weight	Weight	Captor	Club	
Almaco Iack	186	0.692	Steve Penrose	Truro City SAC	2007
Anglerfish	61.0.0	27.669	Sid Bennett	St Columb SAC	2015
Atlantic Bonito	0-12-1 12.14.11	0.342 5.859	Iason Hawke Bob Pollard	Camborne AA Looe SAA	2014
Bass Bream (Black)	5.4.8	2.396	Peter Hancock	Mevaeissev SAC	1972
Bream (Couch's)	6.8.5	2.957	Duncan Randoll	Padstow SAC	2018
Bream (Gilthead)	8.2.13	3.708	Marcus Watts	Mevaeissev SAC	2017
Bream (Pandora): British	3.6.12	1.552	Chris Stone	Treninnick Tayern AC	1997
Bream (Red)	6.0.0	2.722	Ken Munday	Redruth SAA	1966
Brill	10.13.7	4.917	Ree Downine	Mounts Bay AS	1970
Bull Huss	18.13.9	8.549	Andy Williams	Camborne AA	1995
Coalfish	29.8.0	13.381	Brian Collick	Redruth SAA	1980
Cod	36.0.12	16.351	Robert Ackrell	Treninnick Tavern AC	1984
Comber	1.3.0	0.539	Eddy Gumow	Doublestiles SAC	1978
Conger	76.14.11	34.889	Bob Woodman	Looe SAA	2006
Dab	1.8.8	0.694	James Fitzsimmons	Helston & Dist	2010
Dogfish (Lesser Spotted)	4.1.13	1.866	Brian Soloman	Truro City SAC	1976
Flounder	4.14.4	2.218	Peter Hancock	Mevaeissev SAC	1987
Forkbeard (Greater): British	4.11.4	2.133	Mary Woodeate	Fal & Penryn AA	1969
Forkbeard (Lesser)	0.11.12	0.333	Phil Harvey	Mounts Bay AS	1993
Garfish: British Record	3.9.8	1.63	Andy Saunders	Mounts Bay AS	1994
Garfish (Short Nose): British Gurnard (Grev)	0.14.2 1.10.13	0.401 0.760	Chris Cass Bob Pollard	Mounts Bay AS Looe SAA	1990 2011
Gurnard (Grev)	3-2-3	1.423	Emma Hodge	Carnhell Green SAC	2011
Gurnard (Streaked)	1.3.5	0.548	Lee Thomas	Mounts Bay AS	2007
Gurnard (Tub)	8.8.6	3.866	Iim Cofer	Truro City SAC	1978
Haddock	11.8.0	5.216	Fred Saunders	Roche SAC	1976
Hake	11.4.4	5.11	Bob Perington	Doublestiles SAC	1980
Herring	0.13.3	0.373	John Berryman	Clinton Arms SAC	1982
John Dory	8.9.0	3.884	Chris Chapman	Mounts Bay AS	1997
Ling	45.5.2	20.557	Derek Keverne	Constantine SAC	1989
Lumpsucker	3.12.0	1.7	Mike Lonchar	Greenbaize AC	1990
Mackerel	3.1.3	1.395	Steve Poolev	Truro City SAC	1979
Mackerel (Spanish)	1-4-6	0.578	Sid Pender	Mounts Bay AS	2011
Megrim	2.7.8	1.119	Robin Chapman	Mounts Bay AS	2010
Mullet (Golden Grev)	2.8.13	1.157	Richard Bates	Carnhell Green SAC	2009
Mullet Thick Lipped)	7.7.13	3.396	Edward Toms	Looe SAA	2006
Mullet (Thin Livved)	3.3.10	1.464	Paul Hawken	Grenville SAC	2009
Pilchard	0.8.8	0.241 3.09	Tony Sobey	Truro R.B.Legion AC Treninnick Tayern AC	2003 1987
Plaice Pollack	6.13.0 24.8.0	11.114	Max Saunders John Lineard	Mevaeissev SAC	1972
Pouting	4.7.11	2.033	Brian Dobson	Constantine SAC	1984
Ray (Blonde)	35.8.0	16.103	David Sherring	Doublestiles SAC	1973
Ray (Cuckoo)	5.0.11	2.287	Dave Couehlan	Treninnick Tayern AC	1987
Ray (Small Eyed)	13.3.3	5.987	Richard Hitchings	St Mawes SAC	2020
Ray (Spotted)	7.3.7	3.273	Phil Stares	Looe SAA	1996
Ray (Thornback)	29.12.0	13.494	John Chapman	Newquay AA	1971
Rockling (3 Bearded)	1.11.3	0.772	David Caddy	Holmans AA	1979
Scad	3.3.11	1.466	Brian Robinson	Padstow SAC	2017
Shad (Allis)	1.7.5	0.661	Teff Rose	Mawnan AC	1975
Shad (Twaite)	1.7.10	0.67	George Anthony	Heathcoats AC	1977
Shark (Blue)	134.0.0	60.782	Mark Bowerman	Newquay R.B.L AC	1971
Shark (Blue) calculated	162.7.4	74.687	Robin Chapman	Mounts Bay AS	2010
Shark (Porbeagle)	458.0.0	207.745	Derek Runnalls	Roche SAC	1977
Smooth Hound	22.7.0	10.177	David Trebilcock	Treninnick Tavern AC	1987
Smooth Hound (Starry) Cal	25.7.7 28.7.7	11.55 12.91	Graham Brownine	Truro City SAC Looe SAA	2009
Smooth Hound (Starry) Cal Sole (Dover)	1.8.12	0.702	Bob Pollard Phil Monkton	Mounts Bay AS	1998
Spurdog	18.3.3	8.255	Ron Moody	Grenville SAC	2015
Strived Red Mullet	1.9.4	0.716	Ray Smith	Truro City SAC	1987
Sunfish	30.0.0	13.608	Rov Meek	Mounts Bay AS	1962
Tope	47.8.0	21.546	Ernie Ashwood	Newquay R.B.L. AC	1970
Trigger-Fish	4.8.8	2.053	Gary Boyde	Tintagel SAC	2019
Turbot	28.8.0	12.927	Bill Rodda	Mounts Bay AS	1962
Weaver (Greater): British	2.2.8	0.978	Roger Pope	Mounts Bay AS	1999
Whiting	5.8.4	2.502	Brian Perry	Redruth SAA	1969
Whiting Blue (P'sou)	0.14.2	0.400	John Huxtable	Treleigh SAC	1994
Wrasse (Ballan)	6.11.8	3.048	Shaun Brewer	Tintagel SAC	2018
Wrasse (Corkwing)	0.10.0	0.283	Adam Rees	Mounts Bay AS	1990
Wrasse (Cuckoo)	2 2 4 2	0.000	Store Deale	Looe SAA	1998
Wreckfish	2.2.10 9.6.7	0.982 4.265	Steve Dack Guv Duder	Mounts Bay AS	1991

27.0 Ladies Boat Records List 2022

Species	Imperial	Metric	Captor	Club	Year
Bass	8.4.0	3.742	Jean Woodman	Looe SAA	2007
Bream (Black)	3.5.0	1.503	Maureen Edwards	Tintagel SAC	2007
Bream (Couch's)	5.12.8	2.623	Cath Elcocks	Cornwall Boat Fishing Club	2008
Bream (Gilthead)	3.13.9	1.744	Lynn Waters	St Mawes SAC	2008
Brill	4.8.15	2.067	Cath Elcocks	Truro City SAC	2010
Bullhuss	13.2.0	5.953	Cath Elcocks	Cornwall Boat Fishing Club	2008
Cod	8.9.6	3.895	Emma Lyndley	Truro City SAC	2006
Conger	65.0.0	29.483	Emma Lyndley	Truro City SAC	2007
Dab	1.3.9	0.554	Alana Opie	Camborne AA	2003
Dogfish (Lesser Spotted)	3.7.3	1.565	Emma Lyndley	Truro city SAC	2006
Flounder	2.0.14	0.932	Julia Roseby	Mevagissey Sac	2005
Garfish	2.8.4	1.141	Cath Elcocks	Cornwall Boat Fishing Club	2008
Gurnard (Grey)	0.14.10	0.415	Cath Elcocks	Truro City SAC	2011
Gurnard (Red)	3-2-3	1.423	Emma Hodge	Carnhell Green SAC	2011
Gurnard (Tub)	4.1.7	1.856	Cath Elcocks	Truro City SAC	2010
Haddock	6.3.0	2.806	Jackie Morse	Mounts Bay AS	2010
John Dory	4.15.6	2.250	Jean Woodman	Looe SAA	2019
Ling	25.7.12	11.56	Lisa Wherry	Truro City SAC	2006
Mackerel	2.0.4	0.915	Beverley Hitchings	St Mawes SAC	2020
Megrim	1.2.13	0.534	Cath Elcocks	Truro City SAC	2010
Mullet (Golden Grey)	2.0.4	0.915	Lisa Wherry	Truro city SAC	2006
Mullet (Thick Lipped)	3.13.7	1.742	Lorraine Harris	Polruan SAC	2004
Plaice	2.12.11	1266	Mia Culmer	Padstow and District SAC	2016
Pollack	15.12.6	7.155	Emma Lyndley	Truro City SAC	2005
Pouting	4.1.1	1.844	Emma Lyndley	Truro City SAC	2007
Ray (Blonde) (Cal)	11.3.7	5.211	Jasmine Williams	Camborne AA	2020
Ray (Small Eyed)	12.3.10	5.546	Beverley Hitchings	St Mawes SAC	2020
Ray (Spotted)	5-2-4	2.332	Cath Elcocks	Truro City SAC	2011
Ray (Thornback)	8-1-0	3.657	Cath Elcocks	Truro City SAC	2011
Rockling (Three Bearded)	1.10.10	0.755	Cath Elcocks	Truro City SAC	2010
Scad	1.3.13	0.561	Belinda Taylor	St Mawes SAC	2020
Shark (Blue) (Cal)	50.009	110.4.0	Jean Woodman	Looe SAA	2020
Smooth hound (Starry) Cal	6-15-8	3.161	Cath Elcocks	Truro City SAC	2009
Striped Red Mullet	0.14.7	0.409	Lisa Wherry	CFSA Personal Member	2005
Triggerfish	2.12.12	1.269	Cath Elcocks	Truro City SAC	2009
Weaver (Greater)	1.9.6	0.719	Cath Elcocks	Truro City SAC	2011
Whiting	3.11.1	1.595	Emma Hodge	Carnhell Green SAC	2011
Wrasse (Ballan)	5.2.11	2.345	Cath Elcocks	Cornwall Boat Fishing Club	2008
Wrasse (Cuckoo	1.5.0	0.595	Mo Carey	Mawnan AC	2008

28.0 Junior 11-16 Boat records List 2022

Species	Imperial Weight	Metric Weight	Captor	Club	Year
Bass	8.7.0	3.827	James Strevens	Raleigh SAC	2003
Bream (Black)	2.8.8	1.148	Jago Davis	St Columb SAC	2019
Bream (Couch's)	3.6.9	1.546	Morgan Lomax	St Columb SAC	2017
Bream (Red)	1.3.8	0.533	Luke Wood	ECC Ports SAC	2004
Brill	4.7.14	2.038	William Richards	Mounts Bay AS	2009
Bull Huss	18.0.14	8.190	Joel Brewer	Tintagel SAC	2017
Cod	14.8.12	6.598	Guy Sweet	ECC Ports SAC	2011
Conger	53.0.0	24.04	Travis Hocking	ECC Ports SAC	2017
Dab	0.15.4	0.432	William Richards	Mounts Bay AS	2010
Dogfish (Lesser Spotted)	3.2.0	1.417	Dean Southworth	Truro City SAC	2007
Flounder	1.14.8	0.865	Matthew Hancock	Mevagissey SAC	2004
Garfish	2.11.5	1.228	Willian Richards	Mounts Bay AS	2009
Gurnard (Grey)	0.13.1	0.37	Trematon Mckluckie	Liskeard & Dist	2003
Gurnard (Red)	1.13.7	0.835	Stefan McKnight	Mounts Bay AS	2009
Gurnard (Tub)	2.13.2	1.28	Trematon Mckluckie	Liskeard & Dist	2003
Haddock	5.5.0	2.410	Josh Symons	Carnghell Green	2011
Ling	21.3.8	9.625	Joe Haley	Mawnan AC	2004
Mackerel	2.7.1	1.107	Ben Woodbridge	St Mawes SAC	2009
Megrim	1.8.0	0.68	Stefan McKnight	Mounts Bay AS	2008
Mullet (Golden Grey)	1.11.12	0.787	Grant Dymond	Mounts Bay	2006
Mullet (Thick Lipped)	2.7.14	1.13	Jason Rule Camborne AA		2007
Mullet (Thin Lipped)	2.5.5	1.058	Matthew Hancock	Mevagissey SAC	2005
Plaice	2.1.3	0.94	Molly Rickard	Padstow & Dist	2010
Pollack	156.5.4	7.406	Guy Sweet	ECC Ports SAC	2010
Pouting	2.14.14	1.328	Guy Sweet	ECC Ports SAC	2010
Ray (Small Eyed)	6.12.0	3.062	Sam Breeze	Mounts Bay AS	2006
Ray (Thornback)	6.9.10	2.994	Kian Williams	Camborne AA	2004
Scad	1.8.00	0.425	Tommy Phillips	Helston & District	2011
Shark (Blue)	96.12.0	43.885	Kieren Faisey	Mounts Bay AS	2010
Starry Smoothound (Calc)	27.3.3	12.337	Jack Yelland	Tintagel SAC	2018
Tope	38.14.1	17.635	Alistair Hill Truro City SAC		2005
Trigger-Fish	4.4.0	1.928	Russell Hill Truro City SAC		2009
Weaver (Greater)	1.15.1	0.881	Kieran Faisey Mounts Bay AS		2011
Whiting	3.10.12	1.666	Guy Sweet ECC Ports SAC		2011
Wrasse (Ballan)	4.13.7	2.195	Lynn Julian	Mevagissey SAC	2002
Wrasse (Cuckoo)	1.4.0	0.567	Harry Williams	Mounts Bay AS	2007

29.0 Junior Under 11 Boat records List 2022

Species	Imperial	Metric	Captor	Club	Year
Bass	7.7.4	3.381	Hannah Pollard	Looe SAA	2007
Bream (Black)	3.2.0	1.417	Jack Condick	Kenwyn SAC	2003
Bream (Gilthead)	5.4.0	2.382	William Wilkinson	Probus SAC	2006
Bream (Couch's)	2.4.9	1.036	Harry Pollard	Looe SAA	2015
Bream (Red)	1.7.4	0.659	Sam Hooper	Looe SAA	2009
Brill	2.6.0	1.077	Thomas Lambourne	Mounts Bay	2006
Bullhuss	14.9.3	6.610	Leon Brewer	Tintagel SAC	2017
Cod	17.15.0	8.136	Taylan Brewer	Mevagissey SAC	2017
Conger	48.0.0	21.773	James Arnold	Mawnan AC	2003
Dab	1.0.4	0.461	Harry Pollard	Looe SAA	2011
LSD	3.5.3	1.511	Naomi Pollard	Looe SAA	2017
Flounder	2.1.2	0.939	Gryff Craddock	Mevagissey SAC	2016
Garfish	2.14.12	1.325	Harry Pollard	Looe SAA	2011
Gurnard (Grey)	0.14.4	0.404	Harry Pollard	Looe SAA	2011
Gurnard (Red)	1.9.6	0.719	William Richards	Mounts Bay AS	2006
Gurnard (Tub)	2.1.4	0.943	Callum Briggs	Grenville SAC	2005
Haddock	7.4.13	3.312	Janna Richards	Mounts Bay AS	2007
Ling	17.7.2	7.913	Jack Hodge	Truro City SAC	2007
Mackerel	1.7.2	0.656	Hannah Pollard	Looe SAA	2007
John Dory	7-13-4	3.551	Harry Pollard	Looe SAA	2011
Mullet (Golden Grey)	1.15.4	0.886	Liam Barnfield	Mounts Bay AS	2007
Mullet (Thick Lipped)	3.9.7	1.63	Jack Hodge	Truro City SAC	2006
Plaice	1.12.13	0.817	William Richards	Mounts Bay AS	2007
Pollack	15.15.12	7.25	Jack Hodge	Truro City SAC	2006
Pouting	3-0-12	1.382	Harry Pollard	Looe SAA	2011
Ray (Small Eyed)	6.11.4	3.058	Oakley Rogers	Camborne AA	2004
Ray (Spotted)	4.7.9	2.029	Naomi Pollard	Looe SAA	2018
Ray (Thornback)	8.0.13	3.651	Georgia Butler	Truro City SAC	2010
Scad	1.5.0	0.595	Jack Condick	Kenwyn SAC	2003
Shark (Blue)	38-0-9	17.252	Harry Pollard	Looe SAA	2011
Starry Smoothound (calc)	13.0.0	5.896	Brodie Hawken	Tintagel SAC	2018
Tope	45.9.0	20.666	Russell Hill	Truro City SAC	2003
Triggerfish	2.1.7	0.948	Sam Hooper	Looe SAA	2009
Weaver (Greater)	1.11.1	0.767	William Richards	Mounts Bay AS	2007
Whiting	4.6.4	1.992	Sam Hooper	Looe SAA	2009
Wrasse (Ballan)	4.11.1	2.128	Devon Thomas	Mounts Bay AS	2009
Wrasse (Cuckoo)	1.7.10	0.699	Trematon Mcluckie	Liskeard & Dist SAC	2002